Back to links page

CONTENTS (cont'd)

VOLUME II Technical Reviews

		Page
TAB	LE 5.1 : Checklist of wetland bird species recorded in	
	wetlands of the Zambezi Basin	217
APPI	ENDICES	235
Appe	endix 5.1: Barotseland Bird Survey 1998	235
Appe	endix 5.2 : Barotseland Bird Survey	247
Appe	endix 5.3 : Zambezi Delta Survey	259
CHA	PTER 6: WETLAND HERPETOFAUNA	279
6.1	Introduction	279
6.2	Materials and methods	279
6.3	Zoogeography	285
6.4	Herpetofauna descriptions	289
6.5	Conclusions and recommendations	312
6.6	Introduction of reptiles into artificial impoundments	
	in the middle Zambezi valley	314
6.7	References	314
TAB	LE 6.1: Checklist of reptiles and amphibians of wetlands	
	in the Zambezi Basin and outside	319
FIGU	JRES 6.1 - 6.29	333
APPI	ENDICES	363
	endix 6.1 : Barotseand amphibians	363
Appe	endix 6.2 : Barotseland herpetofauna	367
Appe	endix 6.3 : Zambezi Delta herpetofauna survey	377

Back to Contents

CHAPTER 6 THE HERPETOFAUNA OF THE ZAMBEZI BASIN WETLANDS

Donald G. Broadley

6.1 INTRODUCTION

Herpetofauna – that is tortoises, lizards, snakes, crocodiles, amphisbaenians and amphibians – are a comparatively well studied group within the Zambezi Basin. A review of our knowledge on the distribution of those species considered to be always or frequently associated with wetlands will help towards an understanding of biogeographic patterns across the basin. Such a review is presented here as part of the BFA/Zambezi Society project on the assessment of wetland biodiversity of the Zambezi Basin for IUCN.

There are relatively few fully aquatic reptiles and amphibians, the principal ones being the crocodiles, terrapins, clawed frogs or platannas, and a few snakes which feed on fish and frogs. Many more species inhabit reed beds, swamps, floodplains and river banks, while others utilize dry floodplains and retreat to termitaria and adjacent woodland to escape rising floodwaters. There are three categories of wetland reptiles or amphibians that can be recognised:

- a) Aquatic species like the terrapins, a few water snakes and the clawed frogs (*Xenopus*).
- b) Species that inhabit stream banks, dambos or floodplains.
- c) Widespread savanna species that move onto the floodplains as they dry out and retreat to emergent termitaria or the peripheral woodlands when the floodwaters return.

These criteria result in the recognition of 179 species in the wetlands of the Zambezi Basin proper. The only groups strictly excluded are rupicolous reptiles and amphibians and those amphibians that do not need open water for breeding purposes, i.e. *Probreviceps, Breviceps* and *Arthroleptis*.

Figure 6.1 (see page 333) shows the composite nature of the modern Zambezi Basin, a result of complex geological events during the Cainozoic era. The palaeo-Upper Zambezi formerly flowed south through the Kalahari to join the Limpopo River, and it was not until the late Pliocene or early Pleistocene that the Middle Zambezi captured the Upper Zambezi. The principal wetland areas are either along the Upper Zambezi and its former tributary, the Kafue–Chambeshi (including the Lake Bangweulu swamps), or on the Lower Zambezi and its major tributary, the Shire River. The Okavango Delta still has a tenuous link with the Upper Zambezi via the Magwegqana Spillway and the Linyanti/Chobe rivers, while the Pungwe Flats represent the old lower course of the Zambezi River.

6.2 MATERIALS AND METHODS

The taxonomy of the reptiles and amphibians has been revised, as far as possible, using the theoretical Evolutionary Species Concept (Mayden 1997), with the Phylogenetic Species Concept as the most important secondary concept. A phylogenetic species is defined as "the smallest population or group of populations within which there is a parental pattern of ancestry and descent and which is diagnosable by unique combinations of character states" (e.g. Cracraft 1997). In

practice this requires careful re-examination of currently recognised subspecies. Some of these prove to be segments of clines. For example, the snake taxon *Xenocalamus mechowii inornatus* Witte & Laurent was erected on the basis of its uniform black dorsum and high ventral scale count.

In a revision of the genus (Broadley 1971a), I pointed out that the colour pattern was very variable in this species, but retained *X. m. inornatus* as a southern subspecies on the basis of its higher ventral counts in both sexes, although intermediates were recorded from northwestern Zambia. As there seems to be gene flow throughout the extensive range of this species, I no longer recognise a subspecies *inornatus*. On the other hand, a proto-*Xenocalamus bicolor* colonised the southern Mozambique plain alluvium via the Limpopo Basin, and the eastern population was isolated by the subsequent erosion of the Kalahari sand cover from eastern Botswana. It was originally described as a "variety" *lineatus* Roux, based largely on colour pattern, but it also differs from *X. bicolor* in its very depressed narrow head and slender build. It is clearly a good evolutionary species.

Most of the available herpetological material from the Zambezi Basin has been examined by myself (reptiles) or John Poynton (amphibians). The collections involved are indicated by the following acronyms: AMNH – American Museum of Natural History New York; BMNH – British Museum (Natural History), London; FMNH – Field Museum of Natural History, Chicago; IRSNB – Institut Royal des Sciences Naturelles de Belgique, Brussels; MCZ – Museum of Comparative Zoology, Harvard; MNHN – Museum National d'Histoire Naturelle, Paris; MRAC – Musee Royal de l'Afrique Centrale, Tervuren; NMZB – Natural History Museum of Zimbabwe, Bulawayo; PEM – Port Elizabeth Museum; SMF – Senckenberg Museum, Frankfurt am Main; TM – Transvaal Museum, Pretoria; SMWN – National Museum of Namibia, Windhoek; USNM – United States National Museum of Natural History, Washington, DC; ZMB – Zoologisches Museum, Berlin.

Checklists of the herpetofauna have been compiled for 16 sites within the greater Zambezi Basin, and another four peripheral sites that demonstrate faunal links with the basin (Fig. 6.1 - page 333; Table 6.1- page 319 and Table 6.2 - page 281). To evaluate the intensity of sampling that has been carried out at these sites, the major collections and relevant literature are summarised below.

Zambezi Headwaters

An important collection of amphibians made in the Mwinilunga District of Zambia by Rolanda Keith was deposited in the AMNH and has been examined (Poynton & Broadley 1985-91). The first comprehensive collection of reptiles from the area was made in 1991 and deposited in the NMZB (Broadley 1991). The list of herpetofauna is still incomplete: for example, no pythons have been recorded. It is possible that the Northern African Python (*Python sebae*) crosses the watershed from the Congo Basin as it has been recorded about 50 km from the Zambian border.

Barotse Floodplains

Roux (1907) listed a few Barotseland specimens deposited in the Neuchâtel Natural History Museum and described the endemic species *Typhlacontias gracilis*. The French missionary Ellenberger collected material for the MNHN, which was reported on by Angel (1920, 1921). The most important collections were made by Richard Japp west of the Zambezi during the period 1962-1966. These were initially sent to the FMNH and subsequently to NMZB. These were included in the Zambian reptile checklist (Broadley 1971b). Table 6.1 suggests that Barotseland has the richest aquatic/flood plain herpetofauna in the Zambezi Basin with 89 species so far recorded. Recent fieldwork by the BFA in the area added nine species to the list (one new to science), and there may be others still to be found.

Table 6.2. Summary of species richness for reptiles and amphibians of wetland areas of the Zambezi Basin and outside (areas as in Table 6.1).

Wetland areas: Zhw - Zambezi headwaters; Bar - Barotse floodplains; Cho - Chobe/E Caprivi; Oka - Okavango Delta; Ban - Bangweulu swamps; Kaf - Kafue Flats; Kar - Lake Kariba; Chv - Lake Chivero; Nya - Nyanga National Park; MRP - Misuku/Rungwe/Poroto mountains; Nyk - Nyika Plateau; Mal - Lake Malawi shoreline; Mul - Mulanje Mountain; Chi - Lake Chilwa; LSh - Lower Shire valley; Del - Zambezi Delta; Pun - Pungwe Flats; Upe - Upemba swamps & environs; Mwe - Lake Mweru & Mweru Wantipa; Map - Maputaland; ZB - present-day Zambezi Basin total.

GROUP										AREA	3A										
					_			Ch		MR	Ny									Ma	
	Zhw	Zhw Bar Cho		Oka	Ban	Kaf Kar		v Nya	Nya	Ь	k	Mal	Mal Mul Chi LSh Del	Chi	LSh	Del	Pun	Upe Mwe	Mwe	р	ZB
CHELONII																					
(terrapins/tortoises)	7	က	4	3	2	4	ε	4	_	0	0	9	0	7	9	4	4	3	3	9	10
SAURIA (lizards)	13	19	13	12	9	11	12	11	8	9	3	15	6	6	14	12	13	14	6	13	30
AMPHISBAENIA																					
(worm-lizards)	_	4	4	2	_	П	Э	_	0	0	0	0	0	0	7	0	2	_	-	0	9
SERPENTES (snakes)	22	30	24	22	21	18	22	20	21	10	3	27	22	15	24	22	25	17	22	26	55
CROCODYLIA (crocodiles)	0	1	1	1	1	1	1	10	0	0	0	1	0	1	1	1	1	-	2	1	1
AMPHIBIA (frogs & toads) 20	20	32	28	20	6	24	14	22	19	~	16	33	26	18	26	22	28	20	11	32	74
TOTAL	58	58 89	74	09	40	59 55 59	55		49	24	22	82	57	45	73	61	73	99	48	78	179

Chobe/Eastern Caprivi

The first specimens recorded from this area were obtained by V. FitzSimons on the Vernay-Lang Kalahari Expedition in 1930 (FitzSimons 1935). Additional material from the Caprivi accumulated in the TM, but major contributions were made by Richard Japp, who obtained long series of burrowing reptiles turned up by bulldozers working along the Caprivi/Zambia border west of Katima Mulilo. This material was sent to the Mutare Museum and subsequently transferred to the NMZB. Recently collected material is being channelled to the SMWN via the Directorate of Wildlife Conservation and Research.

Okavango Delta

Apart from a few specimens collected at Lake Ngami, the first herpetological collection from this region was made by V. FitzSimons in 1930 (FitzSimons 1935). A fair amount of material has accumulated in the NMZB, TM and USNM, and distributions have been mapped by Auerbach (1987).

Bangweulu Swamps

A small collection was made at Nsombo at the northern end of Lake Bangweulu by F. Haas in 1931 and deposited in the SMF. It was reported on by Mertens (1937), who described *Limnophis bangweolicus* from two specimens. Captain Charles Pitman collected in the southeastern swamps between the Lulimala and Lukulu Rivers during his faunal survey of Northern Rhodesia (Pitman 1934) and specimens were deposited in the BMNH. Pike (1964) recorded the Nose-horned Viper (*Bitis nasicornis*) and Jameson's Mamba (*Dendroaspis jamesoni*) from this area, but unfortunately the voucher specimens were destroyed in a fire. Only 40 species have been recorded from the Bangweulu swamps and floodplains, but as this region is a link between the Upemba and Kafue swamp/floodplain complexes, it is estimated that at least another 40 species should be present.

Kafue Flats

Material collected at Lochinvar by B.L. Mitchell in the 1950s is deposited in the NMZB. A provisional checklist of the herpetofauna of this national park was published by Simbotwe and Patterson (1983), voucher specimens being deposited in the Livingstone Museum. It is unfortunate that hardly anything has been collected from the Busango floodplain and Lukanga swamps north of the Kafue Flats, which may show links between the latter and the Bangweulu swamps.

Lake Kariba

Good samples of the herpetofauna were obtained when the lake was rapidly filling up in 1959, mainly by B.L. Mitchell on the Zambian side and Peter Taylor on the Zimbabwean side, the material being deposited in the NMZB. Reptile records for the Zimbabwean national parks bordering the lake were subsequently published (Broadley & Blake 1979). The Middle Zambezi is depauperate as regard to wetlands. The small floodplain habitat at Mana Pools is in decline due to the damming of the Zambezi at Kariba gorge, and the peripheral floodplains of the man-made lakes Kariba and Cabora Bassa are too young to have developed a herpetofauna typical of this habitat.

Lake Chivero

Being close to Harare, the herpetofauna of this Recreational Park has been quite well sampled since the dam was completed in 1952, most of the material being deposited in the NMZB. A checklist of the reptiles has been published (Broadley & Blake 1979) while the amphibians were covered by Poynton & Broadley (1985-1991).

Nyanga National Park

The first small collection from this area was reported on by FitzSimons (1958), the specimens being deposited in the TM. Subsequently material was collected by National Parks staff, R. Kroon and myself, the material being deposited in the NMZB (Broadley 1962). A checklist of the reptiles was subsequently published (Broadley & Blake 1979).

Misuku-Rungwe-Poroto Mountains

The earliest herpetological collections from the Misuku Mountains and Fort Hill [Chipata] were made by Alexander Whyte and presented to the BMNH by Sir H.H. Johnston (Boulenger 1897). In 1929 Mr & Mrs Rudyerd Boulton were attached to the Straus Central African Expedition and collected reptiles and amphibians on Rungwe Mountain, which were deposited in the AMNH; the snakes were reported on by Bogert (1940). These included the second specimen of *Lycodonomorphus whytii*. In 1930 Loveridge collected in the Ukinga, Rungwe and Poroto Mountains for the MCZ (Loveridge 1933) and in 1948 he spent a month camped at the edge of the Matipa Forest on the Misukus and made another important collection (Loveridge 1953a, 1953b). In 1970 an Umtali Museum expedition camped in the Mugesse Forest on the Misukus and made a comprehensive collection from the area (Broadley 1971c).

Nyika Plateau

The first collections from this area were made by Alexander Whyte and presented to the BMNH by Sir H.H. Johnston (Boulenger 1897), although many species listed for "Nyika Plateau" were probably taken at lower altitudes. In 1948-49 Loveridge made an important collection for the MCZ (Loveridge 1953a, 1953b). Further large collections made on both Malawian and Zambian sectors of the Nyika in 1962-64 were deposited in the NMZB (Stewart & Wilson 1966). An Umtali Museum expedition collected additional material on the plateau in 1970 (Broadley 1971c).

Lake Malawi Shoreline

Apart from a few specimens from Cape Maclear, the first significant collection from "Lake Nyassa" to arrive at the BMNH came from Alexander Whyte from the northwest coast between Nkhata Bay and Karonga (Boulenger 1897). In 1930 Loveridge spent 10 days collecting around Mwaya at the northern tip of the lake (Loveridge 1933) and in 1949 he spent a month collecting at Mtimbuka at the southern end (Loveridge 1953a, 1953b). In 1963-64 Margaret Stewart collected amphibians throughout Malawi, including the lake margins (Stewart 1967). In 1970 an Umtali Museum expedition collected herpetological material from Nkhata Bay northwards (Broadley 1971c).

Mulanje Mountain

The first herpetological collections from the "Shire Highlands" (Mts Zomba and Mulanje) were made by Alexander Whyte and sent to the BMNH by H.H. Johnston (Günther 1893, 1894). A few specimens were collected by the Vernay-Nyasaland expedition of 1946 and deposited in the AMNH, while larger collections made by Loveridge in 1948-49 went to the MCZ (Loveridge 1953a, 1953b). In 1962 and 1970 Umtali [Mutare] Museum expeditions to Malawi made important collections on Mulanje (Broadley 1963a, 1971c). Subsequently the local herpetofauna was well sampled by Andrew Stevens, who was based at the Chisambo Tea Estate close to the Mozambique border (Stevens 1974).

Lake Chilwa

Some Lake Chilwa specimens, especially *Pelusios castanoides*, were sent to the Albany Museum by B.L. Mitchell and have subsequently been transferred to the PEM. *P. sinuatus* probably does not

occur in the lake. The herpetofauna of the swamps and floodplain of Lake Chilwa is covered in the annotated checklists by Stevens (1974) and Dudley (1978).

Lower Shire Valley

The first specimens collected in this area were obtained by Dr Kirk while on the Livingstone expedition (Günther 1864). A collection made by the Berner-Carr Entomological Survey of the Shire valley in 1952 was deposited in the AMNH and reported on by Loveridge (1953c). The snakes of this area were covered by Sweeney (1961). Stevens (1974) subsequently published an annotated checklist covering the herpetofauna of southeastern Malawi.

Zambezi Delta

There are a few specimens in the BMNH collected by the Livingstone Expedition in 1858-63 at the "Zambezi mouth", but most of the material lacks precise locality data. During his Mozambique Expedition of 1843-47, Wilhelm Peters collected mainly along the coast and the Zambezi River upstream to Tete. Material from Quelimane, Boror and Chupanga, deposited in the ZMB, came from the margins of the delta. Unfortunately, many of Peters' specimens now lack precise locality data and are only catalogued as "Mossambique", while in other cases locality data appear to have been transposed (Peters 1854, 1882). A collection from the Zambezi Delta was made by the Zoological Society of London's Zambezi Expedition of 1927. Many specimens were sent back alive to the zoo, but some voucher specimens were deposited in the BMNH (Cott 1934, 1935). Despite a recent BFA expedition to the area, its herpetofauna remains poorly known.

Pungwe Flats

A few specimens from Beira are scattered in various museums, but the first important collections from the floodplain were made in November 1963 when two Umtali Museum expeditions collected many reptiles and amphibians from the open oil pipeline trench between Muda and Lamego and near Xiluvo (Broadley 1963b, 1964).

Upemba Swamps and Environs

These swamps are partially included in the northwestern sectors of the Upemba National Park, where an enormous collection of herpetological material was made by the "Mission G.F. de Witte" in 1946-49 and deposited in the IRSNB (Witte 1953, Laurent 1957, Schmidt & Inger 1959). This coverage provides a baseline sample of the wetland herpetofauna of the southeastern Congo Basin.

Lake Mweru and Mweru Wantipa

The alkaline swamps and floodplains of the Mweru Wantipa may have formerly been linked to the Bangweulu swamps via tributaries of the Chambeshi River. This area has a diversity of habitats because, while Lake Mweru has herbaceous swamps to the south of it, the Mweru Wantipa depression has halophytic swamps and floodplains. Important collections were made in the Mweru Wantipa by H.J. Bredo while Director of the International Red Locust Control Service at Mbala. These were deposited in the IRSNB with a few specimens going to the PEM. Bredo's snake collection was studied by Broadley & Pitman (1960). Subsequently more material was collected by D.F. Vesey-FitzGerald and donated to the BMNH, MCZ and NMZB. Material from the western shore of Lake Mweru deposited in the IRSNB and the MRAC was listed by Witte (1953).

Maputaland

This area of northern KwaZulu-Natal represents the southern limit of the Mozambique plain, limited by the Lebombo Range to the west and terminating at the St. Lucia Estuary. In this restricted area most of the East African savanna species reach the southern limit of their range. Annotated

checklists of the amphibia (Poynton 1980) and reptiles (Bruton & Haacke 1980) have been published, most of the voucher specimens have been deposited in the TM.

6.3 ZOOGEOGRAPHY

The investigation of the biodiversity of the wetlands of the Zambezi Basin has to take cognisance of the palaeogeography of the basin. The deposition of the Kalahari sands during the Tertiary and their subsequent erosion and redeposition on the east coast was responsible for the evolution and dispersal of amphisbaenians and various other burrowing reptiles. The palaeo-Upper Zambezi originally had a major tributary rising in northeastern Zambia, incorporating the present Chambeshi River and the Kafue River upstream of the Kafue Flats. This then joined the palaeo-Upper Zambezi via the Nanzhila and Sichifula rivers (Fig. 6.1). The palaeo-Zambezi was originally linked to the Limpopo Basin via the Motloutse River (Main 1987, Thomas & Shaw 1988, 1991), but the tectonic uplift of the Zimbabwe-Kalahari axis broke this connection and resulted in the formation of palaeo-Lake Makgadigkadi during the Pliocene. Lake Bangweulu was apparently formed when a tectonic uplift blocked the course of the Chambeshi; the lake itself was than captured by the Luapula River.

The basic approach to a zoogeographical study of the herpetofauna of the Zambezi Basin wetlands is that used by Poynton & Broadley (1991) in dealing with the amphibians of the Zambesiaca area. This requires the identification of discrete clusterings of species ranges using a quarter-degree grid (c.27 km on a side) for plotting distributions. Although the distributional data is now comprehensive enough to permit the general application of an evolutionary species concept (Mayden 1997), in some "difficult" groups, e.g. the *Hyperolius viridiflavus* complex, it is useful to retain the subspecies category pending the availability of more molecular data. Many 'subspecies' are either geographically well isolated or show very limited hybridisation where they are in contact, consequently these are now recognised as full species.

Twenty-three range clusters were identified. These are described below.

6.3.1 Eastern Escarpment Range Clusters

Five of the range clusters represent subdivisions of an Eastern Escarpment group, as follows:

Eastern Escarpment – South

Two species inhabit the well-watered temperate zone of South Africa, with relict populations on the eastern highlands and central watershed areas of Zimbabwe: the water snake *Lycodonomorphus rufulus* (Fig. 6.16) and the frog *Strongylopus fasciatus* (Fig. 6.24).

Eastern Escarpment – Zimbabwe

Two frogs, *Rana inyangae* and *Hyperolius swynnertoni broadleyi*, are endemic to the eastern highlands of Zimbabwe; the former has a sister species on Mulanje Mountain north of the Zambezi.

Eastern Escarpment – Trans-Zambezi

One water snake, *Lycodonomorphus mlanjensis*, occurs on the lower slopes of Mulanje Mountain and on the eastern highlands of Zimbabwe (Fig. 6.16), probably indicating a recent connection via riparian forest during a wetter climatic period.

Eastern Escarpment – Malawi

Five forms are near-endemic to the Malawi highlands. A snake, *Dipsadoboa flavida* (Fig. 6.17) and a frog, *Rana johnstoni*, are endemic to Mount Mulanje and the latter has a vicariant species on the

Nyanga highlands. A skink, *Eumecia johnstoni* (Fig. 6.8), and a sedge frog, *Hyperolius quinquevittatus mertensi*, are endemic to the Nyika Plateau. Another sedge frog, *Hyperolius marginatus albofasciatus*, has a wide range on the Shire Highlands of south Malawi, but also extends eastwards across the Niassa Platform in Mozambique.

Eastern Escarpment - North

Three species occur on the Malawi highlands, but are also found on the highlands of southwestern Tanzania. They are the water snake *Lycodonomorphus whytii* and the frogs *Strongylopus fuelleborni* (Fig. 6.24) and *Hyperolius pictus*.

Hyperolius spinigularis is at present known only from the foot of Mulanje Mountain and Amani in the eastern Usambaras, both areas with an exceptionally high rainfall. The species may eventually be found elsewhere in the Eastern Arc mountains, as the extensive Udzungwe range is poorly known.

6.3.2 Kalahari Sand Range Clusters

The next group of range clusters are associated with the Kalahari sands, which were deposited during the Tertiary period. They extended north to the Congo Basin, south to the Orange River and east to cover most of Zambia, Zimbabwe west of the Save River and the Northern Province of South Africa (Fig. 6.2 & Broadley 1978). As these sands were eroded away by the Zambezi, Save and Limpopo Rivers and their tributaries, the sand was redeposited as alluvium on the Mozambique Plain, forming an enormous bulge in the coastline between Beira and Maputo. While the palaeo-Upper Zambezi was linked to the Limpopo River, various amphisbaenians and their fossorial snake predators extended their ranges eastwards via the Limpopo riverine alluvium and became established in the coastal alluvium. The subsequent tectonic uplift of the Zimbabwe-Kalahari axis and the erosion of the Kalahari sand cover from eastern Botswana severed the connection between eastern and western populations, which have subsequently vicariated to become sister species.

Kalahari Fauna

There are three terrestrial species: the lizards *Mabuya punctulata, Gerrhosaurus auritus* (Fig. 6.9), and the snake *Naja anchietae*, which occur on the Barotse floodplain. The fossorial forms consist of a small skink *Typhlosaurus rohani* (Fig. 6.7), three amphibians, *Zygaspis quadrifrons* (Fig. 6.11), *Monopeltis mauricei* (Fig. 6.12) and *Dalophia pistillum* (Fig. 6.13), and two back-fanged snakes which are specialised predators on amphisbaenians, i.e. *Amblyodipsas ventrimaculatus* and *Xenocalamus bicolor* (Fig. 6.15). There are three vicariant species in the Mozambique Plain alluvium, extending back into the Limpopo basin, i.e. *Zygaspis vandami arenicola* Broadley, *Monopeltis sphenorhynchus* Peters (Fig. 6.12) and *Xenocalamus lineatus* Roux (Fig. 6.15). A large toad, *Bufo poweri*, is the only amphibian representative.

Barotse Endemics

Two fossorial skinks, *Typhlacontias gracilis* (Fig. 6.7) and *Typhlosaurus jappi* have vicariant species in the Kalahari, i.e. *T. rohani* (sympatric at Kalabo) and *T. lineatus* Boulenger respectively. The attenuated amphisbaenian *Dalophia ellenbergeri* is a near-endemic, with a single record from southeastern Angola (Fig. 6.13). *Rhamphiophis acutus jappi* is perhaps a specialized flood plain form: the typical form extends through miombo woodlands along the southern rim of the Congo Basin. The fossorial frog *Hemisus "barotseensis"* sp. nov. is a near-endemic, with a single record from the Kafue National Park.

Caprivi Near-endemics

The large amphisbaenian *Dalophia longicauda* has a restricted distribution centred on the Kalahari sands of the Caprivi Strip. It appears to be a sister species of *D. pistillum*, but the two forms are now sympatric in the Caprivi and the Hwange District of Zimbabwe (Fig. 6.13). *Ptychadena mapacha* is only known from the Katima Mulilo area.

Kafue Flats Endemics

Zygaspis kafuensis is only known from the margins of the Kafue Flats (Fig. 6.11) and *Hyperolius pyrrhodictyon* is a true endemic.

Palaeo-Upper Zambezi Fauna

An arboreal dwarf gecko, *Lygodactylus chobiensis*, is widespread in the Upper Zambezi area, but has extended its range into the middle Zambezi valley and its tributaries, reaching the eastern limit of its range at Tete (Fig. 6.6). A terrapin, *Pelusios bechuanicus* (Fig. 6.3), and two snakes, *Limnophis bangweolicus* (Fig. 6.19) and *Crotaphopeltis barotseensis* (Fig. 6.17) occur throughout the swamps, while the three amphibians, *Bufo lemairii* (Fig. 6.23), *B. kavangensis* and *Kassina kuvangensis* (Fig. 6.29) breed on the floodplains.

6.3.3 Savanna Range Clusters

The next group of range clusters involves wide-ranging savanna species.

Pan-African South of the Sahara

Six species occur throughout both tropical and temperate savannas from West Africa often to the southwestern Cape: the terrapin *Pelomedusa subrufa*, the monitor lizard *Varanus niloticus*, and the snakes *Bitis arietans*, *Crotaphopeltis hotamboeia*, *Dispholidus typus* and *Dasypeltis scabra*. Two other reptiles do not occur in temperate regions – the snake *Philothamnus semivariegatus* and the crocodile *Crocodylus niloticus*.

Northern Savanna

Twelve species range from the Sudanese savanna of West Africa south to the Zambezi Basin – the snakes *Naja nigricollis, Natriciteres olivacea* (Fig. 6.18) and *Dromophis lineatus* (Fig. 6.20), and the amphibians *Bufo maculatus, Hylarana galamensis* (Fig. 6.25), *Ptychadena oxyrhynchus, P. mascareniensis* (Fig. 6.26), *P. pumilio, P. schillukorum* (Fig. 6.26), *Phrynobatrachus acridoides, P.natalensis* and *Kassina senegalensis*.

Western Savanna

Eight species inhabit the lowland and plateau savannas of Angola and Namibia, with a subtraction margin eastwards. Many reach Malawi and the western Mozambique pedicle (to Tete), but rarely the Mozambique plain, often being replaced by a vicariant species. They are the lizards *Mabuya wahlbergii* and *Gerrhosaurus nigrolineatus* (Fig. 6.9), the snakes *Rhinotyphlops schlegelii* (reaches the south Mozambique plain and Maputaland), *Philothamnus angolensis* (Fig. 6.21) and *Thelotornis oatesii*, and the frogs *Phrynomantis affinis*, *Tomopterna cryptotis* and *Hyperolius benguellensis*.

Southern Savanna

The frogs *Xenopus laevis* and *Pyxicephalus adspersus* have their centre of distribution in temperate South Africa, but have extensive subtraction margins in plateau areas to the north.

Central Plateau Savanna

Twelve taxa have distributions centred on the plateau and highland areas of central Africa: the tortoise *Kinixys spekii*, the lizards *Mabuya megalura* (Fig. 6.7), *Lygosoma sundevallii*, *Panaspis* "maculicollis" sp. nov. and *Ichnotropis capensis*, the snakes *Psammophylax variabilis* and *Philothamnus heterolepidotus* (Fig. 6.22), and the frogs *Rana angolensis*, *Cacosternum boettgeri*, *Leptopelis bocagii* (Fig. 6.28), *Hyperolius alborufus* and *Hyperolius kivuensis*.

East African Savanna

One third of the taxa recorded from the Zambezi Basin wetlands belong to a relatively young fauna, which in many cases inhabits the coastal plain from southern Somalia to Maputaland, with a variable subtraction margin westwards. These consist of three terrapins – Pelusios subniger (Fig. 6.3), P. castanoides (Fig. 6.4) and P. sinuatus (Broadley 1981); the tortoise – Kinixys belliana; 14 lizards - Acanthocercus atricollis, Agama mossambica, A. armata, Chamaeleo dilepis, Lygodactylus capensis, Hemidactylus mabouia, Mabuya boulengeri, M. varia, M. striata, Lygosoma afrum, Panaspis wahlbergii, Gerrhosaurus major, G. flavigularis, and Latastia johnstoni, one amphisbaenian - Chirindia swynnertoni; 23 snakes - Rhinotyphlops mucruso, Leptotyphlops scutifrons, Python natalensis, Causus rhombeatus, C. defilippii, Amblyodipsas polylepis, Aparallactus lunulatus, A. capensis, Elapsoidea boulengeri, Naja annulifera, N. mossambica, Lycophidion c. capense, Dipsadoboa aulica, D. flavida broadleyi (Fig. 6.17), Psammophylax tritaeniatus, Rhamphiophis a. acutus; R. rostratus, Psammophis mossambicus, Meizodon semiornata (Fig. 6.19), Prosymna stuhlmannii, Philothamnus hoplogaster, P. punctatus and Thelotornis mossambicana; and 26 amphibians – Xenopus muelleri, Bufo gutturalis, B. garmani, Phrynomantis bifasciatus; Hemisus marmoratum, Pyxicephalus edulis, Tomopterna marmorata, Hildebrandtia ornata, Ptychadena anchietae, P. porosissima, P, uzungwensis (Fig. 6.27), P. mossambica, Phrynobatrachus mababiensis, P. parvulus, Chiromantis xerampelina, Leptopelis mossambicus (Fig. 6.28), Kassina maculata (Fig. 6.29), Afrixalus brachycnemis, A. crotalus, A. fornasinii, Hyperolius tuberilinguis, H. argus, H. mitchelli, H. pusillus, H. nasutus and H. marmoratus taeniatus.

Angolan Highlands Eastwards

The 26 taxa in this group have ranges centred on the Angolan highlands, with an eastwards subtraction margin which extends into southeastern Tanzania. There is a terrapin – *Pelusios nanus* (Fig. 6.3); five lizards – *Lygodactylus angolensis, Mabuya ivensii* (Fig. 6.12), *Eumecia anchietae* (Fig. 6.8), *Chamaesaura miopropus* (Fig. 6.10) and *Gerrhosaurus bulsi* (Fig. 6.9); two amphisbaenians – *Zygaspis nigra* (Fig. 6.11) and *Dalophia angolensis* (Fig. 6.13); seven snakes – *Causus bilineatus, Elapsoidea semiannulata* (Broadley 1998), *Lycophidion multimaculatum* (Broadley 1996), *Natriciteres bipostocularis* (Fig. 6.18), *Limnophis bicolor* (Fig. 6.19), *Rhamphiophis a. acutus* and *Philothamnus ornata* (Fig. 6.22); and 11 amphibians – *Xenopus petersii, Hemisus guineensis microps, Hylarana darlingi, H. lemairei, Ptychadena subpunctata* (Fig. 6.25), *P. grandisonae, P. upembae, P. guibei, Leptopelis parbocagii* (Fig. 6.28), *Hyperolius q. quinquetaeniatus* and *H. angolensis*.

Congo Basin

Seven species have ranges centred on the savannas of the southern Congo Basin. They are the lizard – *Tetradactylus ellenbergeri* (Fig. 6.10); three snakes – *Xenocalamus mechowii* (Fig. 6.15), *Grayia ornata* and *G. tholloni*; and three amphibians – *Ptychadena obscura, Afrixalus wittei* and *Hyperolius melanoleucus*. The Slender-snouted Crocodile, *Crocodylus cataphractus*, can be included here, but it also extends through the forested areas of the Congo Basin and West Africa.

East African Coastal Forest

Two frog-eating snakes are more or less restricted to forested or formerly forested areas of the Mozambique plain. The marsh-snake *Natriciteres sylvatica* (Fig. 6.18) is very common on tea estates and *Philothamnus natalensis* (Fig. 6.22) survives the destruction of forest and coastal bush. The Forest Cobra, *Naja melanoleuca*, has a wider range and occurs throughout equatorial forests from West Africa to Kenya and south to Maputaland; it is often semi-aquatic. The two amphibians, *Leptopelis flavomaculatus* and *Hyperolius puncticulatus*, are more restricted to a forest habitat and ascend to quite high altitudes on the eastern escarpments.

Lower Zambezi

Six taxa have distributions centred on the Lower Zambezi. These are the Flap-shelled Turtle Cycloderma frenatum (Fig. 6.5); two snakes – Proatheris superciliaris (Fig. 6.14) and Lycodonomorphus obscuriventris (Fig. 6.16); and three frogs – Hemisus guineensis broadleyi, Leptopelis broadleyi and Afrixalus delicatus. An undescribed species of Dromophis (Branch, in prep.) from the north Mozambique coast may belong here, if its proves to be present in the Zambezi Delta.

Pungwe Flats Near - Endemic

Leptotyphlops pungwensis is only known from the Pungwe Flats (Broadley & Wallach 1997) and the distribution of Lycophidion nanum seems to be centred on this area (Broadley 1996).

Middle Zambezi

Monopeltis zambezensis is endemic to the Middle Zambezi Valley (Fig. 6.12). Bufo beiranus has a strange distribution, apparently centred on the mid-Zambezi Valley but extending west to the Barotse floodplains and east to the Pungwe Flats and southern Malawi. Hyperolius m. marginatus also has a distribution centred on the mid-Zambezi Valley, but extends up the Luangwa Valley into western Malawi and Mozambique.

Lake Malawi North Shoreline

A single reed frog, *Hyperolius nyassae*, is endemic to this region, being replaced southwards by *H. m. marginatus*.

6.4 HERPETOFAUNA DESCRIPTIONS

Below are given brief annotated accounts of the species found in the wetlands of the Zambezi Basin.

REPTILIA

TESTUDINES

PELOMEDUSIDAE

Pelomedusa subrufa (Bonnaterre 1789)

Helmeted Terrapin

This species occurs throughout sub-Saharan Africa and southwestern Arabia [PAN]. In South Africa it occurs in permanent rivers and grows to a large size, but throughout the rest of its range, due to competition with *Pelusios* spp., it is restricted to swamps and ephemeral pans, stunted in size and buries itself in the mud to aestivate. It is omnivorous, but feeds mainly on insects, tadpoles and frogs.

Pelusios nanus Laurent 1956

Dwarf Hinged Terrapin

This is the smallest species of hinged terrapin (the anterior portion of the plastron is hinged and can be raised to protect the laterally withdrawn head and the forelimbs). Its distribution extends from the Angolan Highlands round the southern rim of the Congo Basin to Lake Tanganyika and northern Zambia (Fig. 6.3) [ANG]. It is an inhabitant of small clear water streams.

Pelusios subniger (Bonnaterre 1879)

Pan Hinged Terrapin

This is an 'old' species which is represented by populations on Madagascar and a sister species on the Seychelles. It has a wide range in southeast Africa, extending north to Burundi and Tanzania, south to northern KwaZulu-Natal and west to the Okavango Delta (Fig. 6.3) [EAS]. Like *Pelomedusa*, this small species is an inhabitant of swamps and ephemeral pans.

Pelusios bechuanicus FitzSimons 1932

Okavango Hinged Terrapin

This large species is endemic to the clear waters of the palaeo-Upper Zambezi system (Fig. 6.3) [PUZ] but has a sister species, *P. upembae* Broadley 1981, just across the Zambezi-Congo watershed. The very large head has diagnostic yellow markings. The diet includes invertebrates and fish.

Pelusios castanoides Hewitt 1931

Yellow-bellied Hinged Terrapin

This is another 'old' species with populations on Madagascar and a sister species on the Seychelles. It inhabits the lagoons of the Mozambique plain from southern Kenya south to Maputaland, extending inland to Lake Chilwa and the lagoons and swamps bordering Lake Malawi (Fig. 6.4) [EAS]. It feeds largely on aquatic snails.

Pelusios rhodesianus Hewitt 1927

Zambian Hinged Terrapin

The distribution of this moderate-sized species seems to be centred on the southern rim of the Congo Basin, but extends north to Uganda and south to E Zimbabwe (Fig. 6.4) [PUZ]. There are also relict populations in Maputaland and on Durban Bluff, evidence for the former link between the palaeo-Upper Zambezi and the Limpopo. This species inhabits swamps and weed-choked lakes, being common in Lake Chivero near Harare.

Pelusios sinuatus (A. Smith 1838)

Serrated Hinged Terrapin

This is the largest species of the genus, attaining a shell length of 46.5 cm in Lake Tanganyika. It has a wide range in E Africa from Somalia south to KwaZulu-Natal and west to the rift valley [EAS]. It is common in the Middle and Lower Zambezi and their tributaries, but above the Victoria Falls it seems to be restricted to muddy backwaters, while *P. bechuanicus* occurs in the mainstream Zambezi. It is not known upstream from Kazungula. This species feeds mainly on snails and molluses and is preyed upon by crocodiles.

TRIONYCHIDAE

C ycloderma frenatum Peters 1854

Zambezi Flap-shelled Turtle

This large species (females can attain a shell length of 56 cm) occurs in rivers and lakes of East Africa from the Rufiji system in Tanzania south to the Save River in Mozambique. It is particularly abundant in the shallow waters of southern Lake Malawi (Fig. 6.5) [LZ] and fossil remains have been found in N Malawi. Its upstream distribution in the Zambezi River is blocked by the Cabora Bassa rapids. It feeds largely on bivalves and snails and could profitably be introduced into the manmade lakes of Kariba and Cabora Bassa. Both eggs and adults are eaten by man.

TESTUDINIDAE

Kinixys spekii Gray 1863

Speke's Hinged Tortoise

In this genus the rear portion of the carapace is hinged and can be closed down to protect the hind legs and tail. This species has a wide range on the central African plateau from S Kenya south to the northern provinces of South Africa (Broadley 1992) [CPS]. It has a depressed shell, which enables it to take shelter in rock crevices. It is usually active in the early morning, late afternoon or after rain. Its catholic diet consists largely of millipedes, snails and carrion.

Kinixys belliana Gray 1831

Bell's Hinged Tortoise

This species has a relatively domed shell with a black radial pattern on each carapacial shield. It occurs on the East African coastal plain from Somalia south to KwaZulu-Natal, and extends westwards through Uganda and Cameroon to Senegal. It also occurs in southern Malawi and SE Zimbabwe (Broadley 1992) [EAS]. Although occurring in moister habitats, the ecology is similar to that of the previous species.

SQUAMATA

AGAMIDAE

Acanthocercus atricollis (A. Smith 1849)

Southern Tree Agama

This large arboreal agama has a wide range throughout East African savannas from Ethiopia south to KwaZulu-Natal [EAS]. The usual habitat is the trunks of large trees, including palms. Its diet includes a wide range of insects and its habit of descending to the ground to feed on alate termites makes it vulnerable to predators.

Agama mossambica Peters 1854

Mozambique Agama

This moderate-sized agama is found from Tanzania south to central Mozambique, extending inland to Malawi and eastern Zimbabwe [EAS]. It is often found foraging on the ground, but is most often seen basking on the trunks of palms and other trees.

Agama armata (Peters 1854)

Tropical Spiny Agama

This small, terrestrial agama inhabits savannas from Tanzania south to KwaZulu-Natal and west to Zambia, the Caprivi and E Botswana [EAS]. It is cryptically coloured and is easily overlooked unless it moves. It may climb into low bushes or low down on tree trunks to bask, but it takes refuge in burrows. The diet consists largely of ants.

CHAMAELEONIDAE

Chamaeleo dilepis Leach 1819

Flap-necked Chameleon

This common chameleon has an enormous range throughout East Africa, south to N Namibia, Botswana and northern parts of South Africa [EAS]. Its main habitat is savanna woodland, where it feeds on grasshoppers and other insects, but also moves into reedbeds and papyrus. It is heavily preyed upon by raptorial birds and snakes, especially the boomslang and vine snake.

GEKKONIDAE

Lygodactylus angolensis Bocage 1896

Angolan Dwarf Gecko

This species has a patchy distribution in WC Africa and is the common species around Lake Kariba, where it often shares house walls with *L. chobiensis* [ANG].

Lygodactylus capensis (A. Smith 1849)

Cape Dwarf Gecko

This is the common species of dwarf gecko throughout most of SE Africa (Pasteur 1964) and its range is constantly being expanded by accidental transportation in the form of eggs stuck in crevices of packing crates, furniture or caravans [EAS]. It is basically arboreal, but may also be found in reedbeds.

Lygodactylus chobiensis FitzSimons 1932

Chobe Dwarf Gecko

This is a relatively robust dwarf gecko, the males having forward directed black chevrons on the throat (sometimes solid black). They are common on trees and house walls in the Okavango Basin and along the Zambezi from Barotseland downstream to Tete (Fig. 6.6) [PUZ]. It is the southernmost species of the *L. picturatus* complex and appears to be a derivative of the widespread West African species *L. gutturalis* (Bocage), which ranges south through the eastern DRC to the Upemba National Park and Pweto at the northern end of Lake Mweru (Pasteur 1964).

Hemidactylus mabouia (Jonnés 1818)

Tropical House-Gecko

This moderate-sized arboreal gecko has a cosmopolitan distribution covering most of East Africa, Madagascar and the east coast of C and S America [EAS]. Because it has become a commensal of man it is rapidly expanding its range through accidental transportation of eggs. It emerges at night onto house walls to feed on insects.

SCINCIDAE

Typhlacontias gracilis Roux 1907

Barotse Burrowing Skink

This small limbless skink lives beneath leaf litter in Kalahari sand regions of Barotseland northwards to Kabompo (Fig. 6.7) [BAR]. It largely replaces *T. rohani* on the Barotse floodplain.

Typhlacontias rohani Angel 1923

Kalahari Burrowing Skink

This small skink is hard to distinguish from the previous species, and they are sympatric at Kalabo (Haacke 1997). It occurs in NE Namibia, N Botswana, NW Zimbabwe, SE Angola and adjacent Zambia west of the Zambezi (Fig. 6.7) [KAL]. This sand swimmer forages just below the surface of the sand at night, when it is relatively cool, feeding mainly on termites and beetle larvae.

LYGOSOMATINAE

Mabuya boulengeri Sternfeld 1911

Boulenger's Skink

This slender long-tailed skink inhabits savannas from S Tanzania south to C Mozambique and E Zimbabwe (Fig. 6.7) [EAS]. It may bask on tree trunks, but is more frequently found on horizontal logs, in leaf litter (especially bamboo), in reeds along streams or climbing around in long grass (Broadley 1974). Oviparous.

Mabuya ivensii (Bocage 1879)

Ivens' Skink

This large elongate skink has a restricted range, extending from the Angolan highlands to the headwaters of the Zambezi (Fig. 6.12) [ANG]. It lives along streams and may take to the water to elude predators. The diet consists largely of beetles and grasshoppers (Branch & Haagner 1993).

Mabuya megalura Peters 1878

Grass Skink

This slender long-tailed skink ranges from Ethiopia south to C Mozambique (Fig. 6.7) [CPS]. The only specimen from south of the Zambezi was found asleep at night clinging to long grass in the middle of a dambo. Viviparous.

Mabuya punctulata (Bocage 1872)

Speckled Skink

This small terrestrial skink has a distribution centred on the Kalahari, but extends west across Namibia to SW Angola, north to Barotseland and east through the Limpopo Basin to S Mozambique [KAL]. They may have burrows at the bases of bushes or take refuge under logs. In some parts of the range they are rupicolous (Broadley 1975). Viviparous.

Mabuya varia (Peters 1867)

Variable Skink

This moderate-sized terrestrial skink has a wide range from the Sudan south to the E Cape Province and west to Namibia [EAS]. It is common from sea level to mountain top and takes refuge under rocks and logs or in thick vegetation. Most populations are viviparous.

Mabuya striata (Peters 1844)

Striped Skink

This medium-sized arboreal skink ranges through East Africa from Ethiopia south to KwaZulu-Natal [EAS]. It is a commensal of man and rapidly moves onto bridges and buildings soon after construction. It feeds mainly on insects, but small lizards are sometimes devoured. Viviparous.

Mabuya wahlbergii (Peters 1869)

Wahlberg's Skink

This form replaces *M. striata* in savannas west of Tete, its range including Zambia, N Zimbabwe, N Botswana, most of Namibia and S Angola [WS]. It is particularly common on mopane trees.

Eumecia anchietae Bocage 1870

Anchieta's Skink

This large, elongate, and very long-tailed skink has a range extending from the Angolan highlands around the southern rim of the Congo Basin to W Kenya (Fig. 6.8) [ANG]. There are only two or three digits on the vestigial forelimb and three on the hindlimb. This species uses serpentine locomotion to traverse its swamp or dambo habitat. Viviparous.

Eumecia johnstoni (Boulenger 1897)

Johnston's Skink

This skink is known only from the holotype, collected on the Nyika Plateau by Alexander Whyte (Fig. 6.8) [EEM]. It differs from the previous species in having only one toe on the forelimb and two on the hindlimb, and also lacks the distinctive striped body pattern of *E. anchietae*.

Lygosoma afrum (Peters 1854)

Mozambique Writhing Skink

This large skink has a range extending from the S Sudan and Ethiopia south to Inhambane in Mozambique [EAS]. The vestigial limbs are pentadactyle. It is found under detritus on sandy soils. Oviparous.

Lygosoma sundevallii (A. Smith 1849)

Sundevall's Writhing Skink

The distribution of this moderate-sized skink seems to be centred on the Kalahari, extending west to S Angola and N Namibia, east to W Mozambique and north to Kenya [CPS]. They shelter under rocks and logs on sandy soils feeding on small insects, especially termites. Oviparous.

Panaspis wahlbergii (A. Smith 1849)

Wahlberg's Snake-eyed Skink

This small species ranges through East Africa from Ethiopia south to KwaZulu-Natal [EAS]. Breeding males are bright orange below. This skink is common in leaf litter in moist savanna and feeds largely on termites. Oviparous.

Panaspis "maculicollis" sp. nov.

Spotted-neck Snake-eyed Skink

This very small skink replaces the previous species throughout W Mozambique, most of Zimbabwe, Botswana, the Caprivi and W Zambia [CPS]. Males have a black patch on the side of the neck

bearing several white spots, in the breeding season the orange ventral colouration is restricted to chin and throat. The species usually inhabits dry savanna and is found under rocks and logs.

Typhlosaurus jappi Broadley 1968

Barotse Blind Legless Skink

This robust legless sand swimmer is endemic to Barotseland west of the Zambezi [BAR]. It is yellow with two broad black dorsal stripes which fade out on the tail. The type series was exposed by graders during road construction.

CORDYLIDAE

Chamaesaura miopropus Boulenger 1894

Zambian Snake-Lizard

This serpentiform lizard has vestigial monodactyl fore- and hind-limbs and ranges from Angola east through S DRC, N Zambia and Malawi to S Tanzania (Fig. 6.10) [ANG]. It usually inhabits montane grassland, but three gravid females were caught in a few square metres of thick grass on the banks of a small tributary of the Kafue River near Chingola.

GERRHOSAURIDAE

Gerrhosaurus major Duméril 1851

Rough-scaled Plated-Lizard

This large robust lizard (up to 56 cm in total length) ranges from S Ethiopia south to KwaZulu-Natal and west to the Hwange District of Zimbabwe [EAS]. It is tawny above, with or without black streaks which become more pronounced posteriorly, and bright yellow below. This lizard takes refuge in burrows, derelict termitaria or rock crevices. Omnivorous, the diet includes soft fruits and flowers, insects, millipedes and smaller lizards. Oviparous.

Gerrhosaurus nigrolineatus Hallowell 1857

Black-lined Plated-Lizard

This large, but more slender, species ranges from Gabon south to N Namibia and eastwards to Uganda, Kenya, Tanzania, Malawi, W Mozambique, Zimbabwe and the northeastern provinces of South Africa (Fig. 6.9) [WS]. It is often sympatric with *G. flavigularis* in the eastern portion of its range. Reddish brown above with black-bordered yellow dorso-lateral stripes, the flanks are suffused with bright orange. These big lizards take refuge in rodent burrows or termitaria. The diet consists largely of grasshoppers, beetles and millipedes.

Gerrhosaurus auritus Boettger 1887

Kalahari Plated-Lizard

This large species inhabits the Kalahari, extending west into N Namibia, east to the Hwange National Park and north to Barotseland (Fig. 6.9) [KAL]. Juveniles show ragged dorso-lateral stripes like the previous species, but these fade out in the adults. The ecology is similar to that of the previous species.

Gerrhosaurus bulsi Laurent 1954

Spiny-tailed Plated-Lizard

This large robust species (up to 56 cm in total length) is distinguished by the very spinose scales on the tail. Juveniles have similar colouration to the previous species, but adults are uniform greybrown. This species ranges from NE Angola to SE DRC (Fig. 6.9) [ANG]. These lizards are abundant in the N Mwinilunga District of Zambia, where they take refuge in burrows.

Gerrhosaurus flavigularis Wiegmann 1828

Yellow-throated Plated-Lizard

This lizard has an enormous range from the Sudan and Ethiopia to the SW Cape and west to E Namibia [EAS]. This relatively small slender species is readily distinguished by the smooth soles of the feet. It has a pair of black-bordered yellow dorso-lateral stripes like *G. nigrolineatus*, but the dorsum is olive brown and the flanks darker, sometimes with irregular yellowish vertical bars

(flanks sometimes orange in eastern specimens). It is common along streams and will take to the water to escape predators.

Tetradactylus ellenbergeri (Angel 1922)

Ellenberger's Long-tailed Seps

This small serpentiform species ranges from the Angola highlands through S DRC and N Zambia to SW Tanzania (Fig 6.10) [COB]. It seems to frequent rank vegetation on floodplains and dambos.

LACERTIDAE

Latastia johnstoni Boulenger 1907

Malawi Long-tailed Lizard

This sand lizard ranges from C Tanzania through SE DRC, E Zambia and Malawi to the western Mozambique pedicle, it inhabits dry savanna and floodplains [EAS].

Ichnotropis capensis (A. Smith 1838)

Cape Rough-scaled Sand Lizard

This medium-sized sand lizard ranges from southern Angola and NE Namibia to Zambia, S DRC, Botswana, Zimbabwe, northeastern parts of South Africa and S Mozambique [CPS]. It lives in burrows under bushes on sandy substrates. This is an 'annual' species – eggs are laid in November/December and hatch in January/March; few adults survive into their second year.

VARANIDAE

Varanus niloticus (Linnaeus 1766)

Nile Monitor

This is the largest African lizard and it is ubiquitous throughout the savannas [PAN], being replaced in the rainforests by *V. ornatus* (Daudin). An aquatic species, its diet consists largely of crabs and mussels, but also includes insects, millipedes, and any vertebrate that it can catch, together with the eggs of crocodiles and terrapins, which are dug out of the nests.

AMPHISBAENIA

These blind burrowing reptiles construct burrow systems in sandy soils and feed on small invertebrates that fall into them.

AMPHISBAENIDAE

Zygaspis kafuensis Broadley & Broadley 1997 Kafue Round-snouted Worm-Lizard

This moderate-sized species is only known from the margins of the Kafue Flats (Fig. 6.11) [KAF].

Zygaspis nigra Broadley & Gans 1969

Black Round-snouted Worm-Lizard

This large and robust species occurs in E Angola, Zambia west of the Zambezi and the E Caprivi (Fig. 6.11) [ANG]. Most specimens have been exposed by bulldozers or graders working in Kalahari sand. This species is sympatric with several other amphisbaenians, including *Z. quadrifrons*.

Zygaspis quadrifrons (Peters 1873)

Kalahari Round-snouted Worm-Lizard

This small species ranges from Namibia eastwards through Botswana, S DRC, Zambia and Zimbabwe to C Mozambique (Fig. 6.11) [KAL]. It feeds largely on termites and may be found in shallow burrows under rocks, logs or leaf litter.

Chirindia swynnertoni Boulenger 1907

Swynnerton's Round-snouted Worm-Lizard

This very small and slender species occurs in C Mozambique and SE Zimbabwe, also S Tanzania, mainly in miombo woodland, but also on floodplains in the Urema trough [EAS].

Monopeltis zambezensis Gans & Broadley 1974 Zambezi Wedge-snouted Worm-Lizard This slender species is endemic to the Middle Zambezi Valley from Chete Gorge east to the Kanyemba area (Fig. 6.12) [MZ]. In the Dande Safari Area it is sympatric with *Zygaspis quadrifrons* and *Dalophia pistillum*.

Monopeltis mauricei Parker 1935 Western Slender Wedge-snouted Worm-Lizard This very slender species is endemic to the Kalahari, extending north to the Kafue National Park and east into the Hwange District of Zimbabwe (Fig. 6.12) [KAL]. It has a vicariant species, *M. sphenorhynchus* Peters, in the Limpopo Basin. The diet includes termites (*Odontotermes*), ants and beetles.

Dalophia ellenbergeri (Angel 1920) Barotse Pestle-tailed Worm-Lizard This genus is distinguished by its relatively long tail terminating in a callus pad, which seems to be used to block the end of its burrow to entry by carnivorous ants. This very slender species ranges from Barotseland (where it is sympatric with *D. pistillum*) into SE Angola (Fig. 6.13) [BAR]. When

from Barotseland (where it is sympatric with *D. pistillum*) into SE Angola (Fig. 6.13) [BAR]. When the Zambezi floodwaters inundate the Barotse floodplain, the amphisbaenians retreat to emergent termitaria or the fringing woodland (Owen, pers. comm.).

Dalophia angolensis Gans 1976 Angolan Pestle-tailed Worm-Lizard This species is endemic to E Angola, with a single specimen recovered from the stomach of a snake (*Xenocalamus mechowii*) collected on the Zambezi River just inside Zambia (Fig. 6.13) [ANG].

Dalophia pistillum (Boettger 1895) Zambezi Pestle-tailed Worm-Lizard This large species (maximum length 63 cm) has a wide, but patchy distribution extending from the extreme south of Angola and NE Namibia east through Botswana, Zambia and Zimbabwe to C and N Mozambique, with isolated records from northern regions of South Africa (Fig. 6.13) [KAL]. Although it inhabits Kalahari sand regions, it also tolerates harder substrates, as in the northern districts of Zimbabwe. The diet includes adult and larval beetles, termites (*Allodontermes* and *Hodotermes*), ant larvae and pupae (*Camponotus* sp.).

Dalophia longicauda (Werner 1915) Okavango Pestle-tailed Worm-Lizard This elongate species has a very restricted distribution in the Caprivi Strip and the Hwange District of Zimbabwe, with isolated records from the Okavango River (type locality) and Okavango Delta (Fig. 6.13) [CAP]. It seems to be at least parapatric with the very similar *D. pistillum* throughout its range, and the two species can only be distinguished on counts of caudal annuli, i.e. tail length. The diet includes beetle larvae and ant larvae and cocoons (*Camponotus* sp.).

SERPENTES

TYPHLOPIDAE

Rhinotyphlops schlegelii (Bianconi 1850)

Schlegel's Blind-Snake

This large, robust, species has a sharp horizontal cutting edge to the snout (in adults) and a visible eye. Above it is uniform black or mottled, immaculate below. Its range extends from S Angola and NE Namibia through Botswana and northeastern parts of South Africa to Swaziland and S Mozambique (to just north of the Save River) [WS].

Rhinotyphlops mucruso (Peters 1854) Zambezi Blind-Snake This is the largest blind snake in the world, attaining a maximum length of 95 cm. It has a sharp

horizontal cutting edge to the snout (in adults) and a visible eye. It occurs in lineolate and blotched

colour phases, immaculate below. Its range extends from coastal Kenya south to C Mozambique, west to SE DRC, Zambia, Zimbabwe and E Botswana [EAS]. The diet of blind snakes consists largely of ant brood and they feed infrequently, but build up large fat reserves. Large females lay up to 60 eggs.

LEPTOTYPHLOPIDAE

Leptotyphlops pungwensis Broadley & Wallach 1997

Pungwe Worm-Snake

This small pallid species is known only from the subadult holotype collected from the oil pipe-line trench crossing the Pungwe Flats between Muda and Lamego, where it was sympatric with both *L. longicaudus* and *L. scutifrons* [PUN].

Leptotyphlops scutifrons (Peters 1854)

Peters' Black Worm-Snake

This all-black species has a wide range from Kenya south to South Africa and west to eastern Angola and Namibia [EAS]. It is the commonest species on the floodplains of Mozambique, but has not been recorded in western Zambia. The worm snakes feed on ant brood and small termites.

PYTHONIDAE

Python natalensis A. Smith 1840

Southern African Python

This is Africa's second largest snake, attaining a length of 5 m and exceeded only by the Northern African Python (*P. sebae*), which may exceed 6 m. This species ranges from C Kenya south to the Eastern Cape Province and west to DRC and Namibia [EAS], but in some areas has been locally exterminated by man. It is particularly common in waterside habitats, where it can ambush waterfowl and mammals coming to drink. Small Nile Monitors and crocodiles may be taken, while juveniles will take fish caught in nets or fish traps. This large snake is frequently eaten by man.

VIPERIDAE

Causus rhombeatus (Lichtenstein 1823)

Rhombic Night-Adder

This large species (up to 93 cm)has a huge range in East Africa from the Sudan south to the southern coastal strip of South Africa [EAS]. It inhabits moist savanna and feeds mainly on toads. The long venom glands extend back into the neck, but the venom is very weak and bites on humans cause little more than local pain and swelling.

Causus bilineatus Boulenger 1905

Lined Night-Adder

This smaller species occurs in Angola, SE DRC and NE Zambia [ANG]. It inhabits moist miombo woodland.

Causus defilippii (Jan 1862)

Snouted Night-Adder

This small species (maximum length 42 cm) occurs in East African savannas from Tanzania south to KwaZulu-Natal, extending west to Zimbabwe and E Zambia [EAS]. It has short venom glands and the bite causes local pain and swelling in man.

VIPERINAE

Proatheris superciliaris (Peters 1854)

Eyebrow Viper

This recently erected monotypic genus seems to be basal to a clade terminating in the arboreal vipers of the genus *Atheris* (Broadley 1996b). The Eyebrow Viper is an inhabitant of floodplains from the northern end of Lake Malawi south to Beira (Fig. 6.14) [LZ]. This terrestrial snake shelters in rodent burrows, emerging at night to feed on frogs and small rodents. Gravid females may be found basking during the day.

Bitis arietans (Merrem 1820)

Puffadder

This heavily built viper has a pan-African distribution, being absent only from deserts, rainforests and high mountains [PAN]. A very common species in savannas, it relies on its cryptic colouration to escape observation as it lies in wait for rodents, consequently it is responsible for many snake bites on humans. The cytotoxic venom causes massive local tissue destruction, but very few bites are fatal.

ATRACTASPIDIDAE

Amblyodipsas polylepis (Bocage 1873)

Purple-glossed Snake

This large uniform black back-fanged snake (males up to 55 cm, females up to 112 cm) ranges from coastal Kenya south to KwaZulu-Natal and west to Angola [EAS]. It spends most of its time underground in burrows, feeding mainly on blind snakes and other fossorial reptiles. It moves around on the surface at night during wet weather.

Amblyodipsas ventrimaculatus (Roux 1907)

Kalahari Purple-glossed Snake

This small fossorial species has a purple-brown to black vertebral band, the flanks and subcaudals are bright yellow, the rest of the ventrum white. The distribution is limited to Kalahari sand regions of N Namibia, N Botswana, W Zambia and NW Zimbabwe [KAL]. The diet includes small amphisbaenians (*Zygaspis quadrifrons*) and limbless skinks (*Typhlacontias* spp.).

Xenocalamus bicolor Günther 1868

Bicoloured Quill-snouted Snake

This slender species is very variable in colouration. The 'typical' phase is black above and white below. In the Kalahari occurs a phase which is yellow above with a double row of purple-brown blotches, which may be confluent, white below. The only two specimens from Mozambique (Cheringoma Plateau) are uniform black above and below. The distribution covers Namibia, Botswana, northwestern parts of South Africa, N Zimbabwe and C Mozambique (Fig. 6.15) [KAL]. There is a sister species, *X. lineatus* Roux, in the Limpopo Basin. These burrowing snakes feed on amphisbaenians (*Zygaspis* and *Monopeltis*).

Xenocalamus mechowii Nieden 1913

Elongate Quill-snouted Snake

This large, but slender, species (maximum length 68 cm) is yellow to purple-brown above, with two rows of darker blotches, yellowish white below; a few melanistic specimens occur. It ranges from the Congo Basin south to N Namibia, W Zambia and NW Zimbabwe, being confined to Kalahari sand regions (Fig. 6.15) [COB]. The diet is restricted to amphisbaenians (*Zygaspis, Monopeltis* and *Dalophia*).

Aparallactus lunulatus (Peters 1854)

Reticulated Centipede-eater

This fossorial species is olive grey above with dark-edged scales, juveniles have a black collar followed by a series of black spots, but these gradually fade out in adults. It has an enormous range from Ghana west to Ethiopia and south to S Mozambique [EAS]. Snakes of this genus are specialist feeders on centipedes.

Aparallactus capensis A. Smith 1849

Cape Centipede-eater

This small species has a wide range from Kenya to South Africa and west to Angola and Namibia [EAS]. It is usually found under logs and stones in savanna, but also extends onto floodplains and into montane grassland.

ELAPIDAE

Elapsoidea semiannulata Bocage 1882

Angolan Garter-Snake

This fossorial species has a wide range from Senegal east to the Central African Republic and W DRC, then south to N Namibia and W Zambia [ANG]. It is sympatric with *E. boulengeri* on the Barotse floodplain and in the E Caprivi, but can be distinguished by its white ventrum.

Elapsoidea boulengeri Boettger 1895

Boulenger's Garter-Snake

This nocturnal species has a wide range in SE Africa, from E DRC, western and SE Tanzania south to Swaziland and the northern parts of South Africa, west to Zambia, Botswana and N Namibia (Broadley 1998) [EAS]. It occurs in savanna from sea level to 1500 m and is often associated with floodplains or mopane woodland. Juveniles are black with white or yellow crossbands, but these disappear in adults. The diet includes small snakes, lizards and amphibians.

Naja annulifera Peters 1854

Snouted Cobra

This large cobra (up to 245 cm) ranges from S Malawi to Swaziland and Kwazulu-Natal, west to Zimbabwe and E Botswana [EAS]. It usually lives in derelict termitaria and may be found basking nearby during the day. It does most of its hunting by night, feeding largely on toads, but also taking rodents, other snakes and eggs of domestic poultry, often becoming a persistent raider of chicken runs and killing any hen that interferes with it. This species secretes a potent neurotoxic venom and an untreated bite on man is likely to cause death through respiratory failure.

Naja anchietae Bocage 1879

Anchieta's Cobra

This species is closely related to the previous one, but it can be distinguished by usually having 17 scale rows at midbody, often reducing to 15 rows on the neck, whereas *N. annulifera* usually has 19 rows both at midbody and on the neck. This results in the scales on the neck of *N. anchietae* being distinctly larger. In large adults the snout becomes more pointed than in *N. annulifera*. This cobra inhabits moist savanna in Angola, NE Namibia, N Botswana, SW Zambia and NW Zimbabwe, with an apparently relict population in the Bangweulu swamps (Witte 1953, Pike 1964) [KAL]. In the eastern part of its range it seems to be restricted to a Kalahari sand substrate. Its ecology is similar to that of the previous species.

Naja melanoleuca Hallowell 1857

Forest Cobra

This large cobra inhabits forested or formerly forested areas of sub-Saharan Africa from Senegal east to Ethiopia, Kenya and S Somalia, south to Angola in the west and KwaZulu-Natal in the east [PAN]. It has a catholic diet, including small mammals, toads and frogs, lizards and snakes. It climbs and swims well and is expert at catching fish. It occurs along trout streams in the Nyanga National Park.

Naja nigricollis Reinhardt 1843

Black-necked Spitting Cobra

This big cobra (up to 270 cm) has a wide range in moist savannas from Senegal east to Ethiopia and S Somalia, south to Angola, Zambia, N Malawi and W and N Tanzania [NS]. Subadults are dark grey-brown above, adults usually become black, there is a single broad black band on the throat, the rest of the ventrum being mottled. The ecology is similar to that of the Snouted Cobra, but this species has fangs modified for 'spitting', the venom being projected as a diffuse spray aimed at the eyes of a person interfering with the snake. Unless washed out quickly, the cornea may be permanently damaged, resulting in blindness. The venom is cytotoxic and bites can cause extensive local necrosis.

Naja mossambica Peters 1854

Mozambique Spitting Cobra

This is a relatively small cobra, reaching a maximum length of 154 cm. It has a wide range from SE Tanzania south to KwaZulu-Natal (with relict populations in S Somalia and on Pemba Island), west through S Malawi, S Zambia [Laurent (1956) indicates a relict population on the floodplain south of the Bangweulu swamps], Zimbabwe and Botswana to N Namibia and S Angola [EAS]. Its ecology resembles that of *N. nigricollis*, but being a smaller snake, the effects of its bite and 'spitting' are usually less serious.

COLUBRIDAE

Lycodonomorphus mlanjensis Loveridge 1953

Mulanje Water-Snake

This robust snake inhabits montane grasslands in southern Malawi and eastern Zimbabwe (Fig. 6.16) [EEX]. It is a diurnal constrictor which preys upon frogs (including *Xenopus*) and small fish (including *Clarias*) in highland streams (Broadley 1967).

Lycodonomorphus rufulus (Lichtenstein 1823)

Brown Water-Snake

This nocturnal water snake has a wide range in well-watered regions of South Africa and Zimbabwe, with a relict population on Gorongosa Mountain in Mozambique (Fig. 6.16) [EES]. In the northern part of its range it is common in mountain streams, where it feeds on frogs, tadpoles and small fish. It is often sympatric with *L. mlanjensis* (Broadley 1967).

Lycodonomorphus whytii (Boulenger 1897)

Whyte's Water-Snake

This species is only known from three specimens from the extreme north of Malawi and SW Tanzania (Fig. 6.16) [EEN]. The habitat appears to be montane streams; a specimen from Rungwe mountain contained the remains of a frog.

Lycodonomorphus obscuriventris FitzSimons 1964

Floodplain Water-Snake

This small species inhabits floodplains from S Malawi through Mozambique to N KwaZulu-Natal, extending west into southeastern Zimbabwe, the Kruger National Park and N Swaziland (Fig. 6.16) [LZ]. These snakes have been found in the late afternoon, hunting small frogs at the edges of muddy pans frequented by elephant (Broadley 1967).

Lycophidion multimaculatum Boettger 1888

Blotched Wolf-Snake

This species ranges from S Gabon south through Angola to the Caprivi Strip, east through S DRC and N Zambia to the extreme west of Tanzania (Broadley 1996a) [ANG]. It is sympatric with *L. capense* in the E Caprivi.

Lycophidion capense capense (A. Smith 1831)

Cape Wolf Snake

This small snake has a wide range in savannas from the SW Cape north to Namibia, S Zambia, Malawi and S Tanzania [EAS]. It is a nocturnal constrictor that feeds mainly on sleeping skinks.

Lycophidion nanum (Broadley 1968)

Dwarf Wolf Snake

This very small species inhabits C Mozambique, just entering Zimbabwe at the southern end of the Chimanimani National Park [PUN]. This is a specialist predator on the small amphisbaenian *Chirindia swynnertoni*.

Grayia ornata (Bocage 1866)

Ornate Water-Snake

This aquatic species was described from the Angolan highlands and has a wide range in the Congo Basin [COB]. The only Zambian specimen was taken from a fish trap in the Kasombo stream, a

forested tributary of the Zambezi near its source. It had a frog in its stomach (Broadley 1983), but these snakes usually eat fish.

Grayia tholloni Mocquard 1897

Thollon's Water-Snake

This small species has a wide range from the Sudan south to W Tanzania west to Angola [COB]. The only two Zambian records are from the Mweru Wantipa (Broadley 1983) and the Kasombo stream (Broadley 1991), where it is sympatric with *G. ornata*. This is the southernmost locality for both species.

BOIGINAE

Crotaphopeltis hotamboeia (Laurenti 1768)

Herald Snake

This small back-fanged snake has an enormous range through the savannas of sub-Saharan Africa [PAN]. It is nocturnal and feeds largely on toads.

Crotaphopeltis barotseensis Broadley 1968

Barotse Water-Snake

This species has so far been recorded only from Kalabo (the type locality) on the Barotse floodplain and in the Okavango Delta (Fig. 6.17) [OKO]. It seems to replace the previous species in papyrus beds. The diet includes a variety of frogs (Broadley 1968).

Dipsadoboa aulica (Günther 1864)

Marbled Tree-Snake

This back-fanged arboreal snake ranges from S Malawi south to KwaZulu-Natal and westwards into SE Zimbabwe, the Kruger National Park and Swaziland (Fig. 6.17) [EAS]. It inhabits riparian woodland along large rivers, taking refuge in hollow trees or beneath leaf litter and it feeds mainly on geckos and arboreal frogs, especially *Hyperolius*. Several have been found in thatched roofs.

Dipsadoboa flavida flavida (Broadley & Stevens 1971) Mulanje Cross-barred Tree-Snake This snake is only known from a restricted area at the foot of Mount Mulanje in S Malawi (Fig. 6.17) [EEM]. Its favourite daytime retreat is inside old bamboo stems, from which it emerges at night to hunt frogs (*Hyperolius* spp., *Afrixalus* spp.) in nearby reedbeds.

Dipsadoboa flavida broadleyi Rasmussen 1989

Eastern Cross-barred Tree-Snake

This subspecies has a wide range from S Somalia south to Maputo in S Mozambique. There are only five records from Mozambique (Fig. 6.17) [EAS], where *D. aulica* is the commoner species.

NATRICINAE

Natriciteres bipostocularis Broadley 1962

Southwestern Forest Marsh-Snake

This small non-venomous snake inhabits forest-savanna mosaic from the Angolan highlands eastwards along the southern rim of the Congo Basin to NE Zambia (Fig. 6.18) [ANG]. It feeds on small frogs and tadpoles.

Natriciteres sylvatica Broadley 1966

Southeastern Forest Marsh-Snake

This species occurs on the margins of coastal forest patches from S Tanzania south to N KwaZulu-Natal (Fig. 6.18) [ECF]. Its diet includes fish-eating spiders.

Natriciteres olivacea (Peters 1854)

Olive Marsh-Snake

This small snake has a huge range from Guinea east to the Sudan and then south to S Mozambique and west to Angola (Fig. 6.18) [NS]. The diet includes frogs, tadpoles and small fish; they have also been seen eating alate termites. The marsh snakes have fragile tails, which snap off if seized.

Limnophis bicolor Günther 1865

Angolan Striped Swamp-Snake

This robust aquatic snake occurs on the Angolan highlands, extending eastwards to the Zambezi headwaters (Fig. 6.19) [ANG].

Limnophis bangweolicus (Mertens 1936)

Bangweulu Striped Swamp-Snake

This snake ranges from the swamps of Mweru Wantipa and Lake Bangweulu along the southern rim of the Congo Basin into Angola, and south along the Upper Zambezi to the Okavango swamps (Fig. 6.19) [PUZ]. This species has a more pointed snout than the previous one, suggesting that it pokes around in crevices for its prey. A spiny eel was found in one stomach, but it takes a variety of small fishes.

PSAMMOPHIINAE

Psammophylax tritaeniatus (Günther 1868)

Three-lined Grass-Snake

This handsomely striped diurnal back-fanged snake has a distribution extending from S Tanzania south to the central plateau areas of South Africa (Free State) and west to Angola and Namibia [EAS]. It inhabits open grasslands and feeds on lizards, frogs and mice.

Psammophylax variabilis Günther 1893

Grey-bellied Grass-Snake

This species inhabits montane grasslands from S Rwanda, Burundi, SE DRC and SW Tanzania south to S Malawi (Zambia and Mulanje plateau), but occurs on floodplains in W Zambia and the E Caprivi, entering Botswana at Kasane [CPS]. It is ovo-viviparous, at least the southern part of its range, and its diet includes small fish.

Rhamphiophis acutus acutus (Günther 1888)

Eastern Striped Beaked-Snake

This diurnal back-fanged snake ranges from Angola, through N Zambia to W Tanzania and Burundi [ANG]. It inhabits savanna woodland, especially miombo, and includes lizards and frogs in its diet.

Rhamphiophis acutus jappi Broadley 1971

Barotse Striped Beak-Snake

This subspecies was described from Kalabo and has been recorded upstream at Zambezi (Balovale) [BAR]. It may be adapted for life on floodplains, as the Zambezi specimen had a large amphisbaenian (*Dalophia ellenbergeri*) in its stomach.

Rhamphiophis rostratus Peters 1854

Rufous Beaked-Snake

This large species has a wide range at low altitudes in East Africa, extending from the S Sudan south to Mozambique and the Mpumalanga Province of South Africa and west to N Botswana and the Caprivi [EAS]. It spends most of its time underground in rodent burrows and its diet includes a wide range of small vertebrates, including snakes.

Dromophis lineatus (Dumèril & Bibron 1854)

Lined Olympic-Snake

This snake ranges through West Africa from Guinea to the Sudan, south through C Africa to Zambia and the E Caprivi, just entering Botswana at Kasane, while the only Zimbabwean specimen (probably a waif) was collected on the south bank of the Zambezi at Nampini (Fig. 6.20) [NS]. This species inhabits swamps and dambos and its diet includes rodents and frogs.

Psammophis mossambicus Peters 1882

Olive Grass-Snake

This large species ranges from the Sudan south to KwaZulu-Natal and west to Namibia [EAS]. It is usually uniform olive above and yellow below. Its preferred habitat is thick grass and reed beds and it preys upon rodents, lizards and frogs.

COLUBRINAE

Meizodon semiornatus semiornatus (Peters 1854)

Semiornate Snake

This small species ranges from Kenya and Uganda south to KwaZulu-Natal, reaching its western limit on the Zimbabwe/Botswana border in the vicinity of the Kazuma depression (Fig. 6.19) [EAS]. It usually occurs along drainage lines and lives in hollow trees or under the loose bark on dead trees. It feeds on small frogs and lizards.

Prosymna stuhlmannii (Pfeffer 1893)

East African Shovel-snout

This savanna species ranges from S Somalia south to KwaZulu-Natal, extending west to E Zambia, Zimbabwe and the Northern Province of South Africa [EAS]. The diet of these snakes consists of reptile eggs and they are often found inside hollow logs, where geckos lay their eggs.

Philothamnus angolensis Bocage 1882

Angolan Green-Snake

This large arboreal green-snake (up to c.120 cm) has a range extending from Angola and N Namibia through S DRC, Zambia and N Botswana to S Tanzania, Malawi, Zimbabwe and Mozambique to N KwaZulu-Natal (Fig. 6.21) [WS]. It is abundant in extensive beds of reeds and papyrus but also occurs in overhanging trees along river courses. It feeds mainly on frogs and toads, but also takes small lizards and nestling birds.

Philothamnus hoplogaster (Günther 1863)

Southeastern Green-Snake

This small green-snake has a wide range in the East African savannas from Kenya south to the coast of the Eastern Cape Province in South Africa and west to Zambia and the E Caprivi [EAS]. Its preferred habitat is open grassy vleis and dambos. It feeds mainly on frogs, but also takes small fish and lizards.

Philothamnus ornatus Bocage 1872

Ornate Green-Snake

This handsome species has a yellow-bordered red-brown vertebral stripe. It has a patchy distribution from Angola east through Zambia to Lake Malawi at Nkhata Bay, south into N Botswana and Zimbabwe along the Harare-Nyanga watershed (Fig. 6.22) [ANG]. It is usually found along small streams or vleis in open grassland with patches of bullrushes and sedges. It feeds on small frogs.

Philothamnus heterolepidotus (Günther 1863)

Slender Green-Snake

This very slender, small-headed, species ranges from S Sudan west to Ghana and south to Tanzania, N Zambia and Angola (Fig. 6.22) [CPS]. Its preferred habitat seems to be extensive beds of reeds and papyrus.

Philothamnus natalensis (A. Smith 1848)

Natal Green-Snake

This species inhabits the south Mozambique plain from the Pungwe Flats south to Lake St Lucia in Maputaland, it extends inland to the eastern slopes of Mount Nyangani and the Save-Runde confluence in E Zimbabwe and the eastern border of the Kruger National Park (Fig. 6.22) [ECF]. It is usually associated with coastal forest.

Philothamnus semivariegatus (A. Smith 1840)

Variegated Bush-Snake

This long slender species occurs throughout the tropical savannas of sub-Saharan Africa [PAN]. It is strongly arboreal and feeds largely on geckos and other lizards, although frogs are also taken.

Philothamnus punctatus (Peters 1866)

Spotted Bush-Snake

This species inhabits the East African lowlands from Somalia south to N Mozambique [EAS]. It has been collected at Nkhata Bay on the western shore of Lake Malawi.

Dispholidus typus (A. Smith 1829)

Boomslang

This large back-fanged tree-snake has an extensive distribution throughout the savannas of sub-Saharan Africa [PAN]. Its preys largely on chameleons, but also takes nestling birds and frogs. Its bite can be fatal to humans, the venom causing extensive internal haemorrhage.

Thelotornis oatesii (Günther 1881)

Oates' Savanna Vine-Snake

This slender arboreal back-fanged snake has a wide range from S Angola and northern Namibia, east to S DRC, Zambia, Malawi, N Botswana, Zimbabwe and W Mozambique [WS]. It often sits immobile in a bush beside a stream waiting for suitable prey to come within range. The vine snakes have the best eyesight of any African snake, and having spotted a suitable frog, lizard or small snake, they descend to the ground and slowly stalk their prey before seizing it after a short rush.

Thelotornis mossambicanus (Bocage 1895)

East African Savanna Vine-Snake

This snake has a wide range from S Somalia south to C Mozambique, extending west into Malawi and E Zimbabwe [EAS], where it hybridises with the previous species (Broadley 1979). This species inhabits coastal forests and savannas and is usually smaller and more slender than *T. oatesii*.

Dasypeltis scabra (Linnaeus 1758)

Rhombic Egg-eater

This species has a pan-African distribution in savannas [PAN]. It is particularly common and reaches a large size (approx. 1 m) in swamps, where the nests of bishop and weaver-birds provide an abundant supply of eggs.

CROCODYLIA

CROCODYLIDAE

Crocodylus niloticus Laurenti 1768

Nile Crocodile

This species is ubiquitous in suitable water bodies throughout tropical sub-Saharan Africa [PAN]. Hutton (1984) carried out a field study on the crocodile population at Ngezi Dam. Blake (1974) and Blake & Loveridge (1975) reported on the role of crocodile rearing in Zimbabwe for commercial farming and conservation purposes.

AMPHIBIA

PIPIDAE

Xenopus laevis (Daudin 1802)

Common Clawed-Frog

This totally aquatic species of "platanna" occurs throughout well-watered parts of South Africa and north to Zimbabwe and S Malawi [SS], except where replaced by the following two species.

Xenopus petersii Bocage 1895

Angolan Clawed-Frog

This frog has a wide range on plateau areas of SC Africa from Angola and N Namibia through S DRC, Zambia and N Botswana to SW Tanzania [ANG]. It seems to prefer clear water.

Xenopus muelleri (Peters 1844)

Tropical Clawed-Frog

This species has an enormous range at low altitudes from the Sudan south to KwaZulu-Natal and west to Ghana. It is common along the Middle and Lower Zambezi and also occurs in the Okavango Delta, the Caprivi and on the Barotse floodplain [EAS]. This frog is found in muddy backwaters which dry out, when the *Xenopus* take refuge at the bottom of cracks in the dried mud where there is still some moisture.

BUFONIDAE

Bufo gutturalis Power 1927

Guttural Toad

This common large toad has a wide range in moist savannas from Kenya and Uganda south to the northern parts of South Africa [EAS].

Bufo garmani Meek 1867

Olive Toad

This large toad has a patchy distribution in dry savannas from Somalia south to the northern parts of South Africa [EAS].

Bufo poweri Hewitt 1935

Kalahari Toad

This very large toad occurs in the Kalahari, extending into NW Zimbabwe and north to the Barotse floodplains [KAL].

Bufo maculatus Hallowell 1854

Flat-back Toad

This moderate-sized toad occurs throughout tropical savannas of sub-Saharan Africa [NS].

Bufo lemairii Boulenger 1901

Yellow Swamp Toad

This toad is unusual in having a pointed snout like a frog, the males are brilliant yellow during the breeding season. The species has a limited range from the Okavango Swamps (Haacke 1982) along the floodplains of the Upper Zambezi to Lake Bangweulu, the Chambeshi River (Mertens 1937), and S DRC (Fig. 6.23) [OKO]. Pitman (1934) noted, "In mid-May found in hundreds of thousands in an extensive swamp on the edge of the flats east of the Bangweulu swamps, between the Rivers Lulimala and Lukulu, near the village of Marbo. Has a very pleasing mellow cry, which is quite musical when uttered simultaneously by several dozens".

Bufo kavangensis Poynton & Broadley 1988

Kavango Dwarf Toad

This very small toad ranges from NE Namibia through N Botswana to NW Zimbabwe [OKO]. Males call while clinging to grass stems in shallow pans.

Bufo beiranus Loveridge 1932

Beira Dwarf Toad

This tiny toad has a patchy distribution from the Pungwe Flats via the Middle Zambezi and SW Zambia to the Barotse floodplain [MZ].

MICROHYLIDAE

Phrynomantis bifasciatus (A. Smith 1847)

Red-banded Rubber-Frog

This fossorial species has a wide range in savannas from Kenya south to KwaZulu-Natal and west to N Namibia [EAS]. It lives underground and feeds mainly on termites, emerging during the rains to breed in temporary pans, the high-pitched trilling call of the male being very distinctive.

Phrynomantis affinis Boulenger 1901

Red-spotted Rubber-Frog

This nominal species is only known from a few specimens from N Namibia, W Zambia and S DRC [WS]. Its status is uncertain.

HEMISIIDAE

Hemisus marmoratus (Peters 1854)

Marmorate Shovel-snouted Frog

This small fossorial species has a wide range in East Africa from Somalia south to N KwaZulu-Natal and west to the E Caprivi [EAS]. It spends most of its time underground, feeding on termites.

Hemisus "barotseensis" sp. nov.

Barotse Shovel-snouted Frog

Specimens of a small *Hemisus* recently collected on the Barotse floodplains differ in advertisement call, morphology and colour pattern, and represent an undescribed species [BAR].

Hemisus guineensis microps Laurent 1972

Congo Shovel-snouted Frog

This large form ranges from the lower DRC through Angola and W Zambia to the Okavango Swamps [ANG].

Hemisus guineensis broadleyi Laurent 1972

Broadley's Shovel-snouted Frog

This large form ranges from the Hwange District of Zimbabwe east to the Pungwe Flats [LZ] and may be sympatric with *H. marmoratus*.

RANIDAE

Pyxicephalus adspersus Tschudi 1838

Highveld Bullfrog

This very large frog ranges across plateau areas of South Africa, Botswana, C Namibia, Zimbabwe and C Mozambique [SS]. It breeds in temporary pans, gorges itself on a wide range of invertebrates and small vertebrates (frogs, snakes, rodents), then spends the dry months underground in a cocoon derived from the epidermis.

Pyxicephalus edulis Peters 1854

Tropical Bullfrog

This smaller species occurs throughout savanna lowlands of East Africa as far south as Maputaland and west to Nigeria [EAS]. Its breeding behaviour is quite different from that of *P. adspersus* (Channing *et al.* 1994).

Tomopterna cryptotis (Boulenger 1907)

Kalahari Sand-Frog

This is a very common frog in Namibia, the Kalahari and dry savannas of Zimbabwe and W Mozambique [WS], breeding in ephemeral pans.

Tomopterna marmorata (Peters 1854)

Marmorate Sand-Frog

This russet-coloured species has a more eastern distribution [EAS] and is usually associated with sand rivers, burying itself in the damp sand of the river bed during the dry season.

Rana angolensis Bocage 1866

Common River-Frog

This frog has a wide distribution throughout the central plateau areas of Africa from Ethiopia south to South Africa [CPS]. It lives along well vegetated banks of streams and rivers, jumping into the water when disturbed.

Rana johnstoni Günther 1893

Mulanje River-Frog

This aquatic species is endemic to cold mountain streams on Mulanje Mountain in S Malawi [EEM].

Rana invangae Poynton 1966

Nyanga River-Frog

This diurnal species is known only from the Nyanga and Chimanimani National Parks on the eastern escarpment of Zimbabwe [EEZ]. It lives in turbulent water in cold mountain streams and frequently sits on rock ledges behind small waterfalls.

Strongylopus fasciatus (A. Smith 1849)

Striped Long-toed Frog

This species has a disjunct distribution extending from the southern coast and plateau regions of South Africa to the Eastern Highlands of Zimbabwe, with relict populations scattered across the

Zimbabwean plateau (Fig. 6.24) [EES]. These frogs live in grassy dambos and only resort to water to breed. Their long toes are not webbed.

Strongylopus fuelleborni (Nieden 1910)

Poroto Long-toed Frog

This is a vicariant species of *S. fasciata* with relict populations on the highlands of Malawi and SW Tanzania [EEN]. Its habitat is montane meadows (Loveridge 1953d).

Hylarana darlingi (Boulenger 1902)

Golden-backed Frog

This attractive frog inhabits plateau areas from Angola through Zambia and Zimbabwe to S Malawi and W Mozambique [ANG]. It occurs in both savanna and coastal forest.

Hylarana lemairei (Witte 1921)

White-lipped Frog

This forest species has the tips of the toes expanded into discs. It inhabits the S DRC, NE Angola and N Zambia, where it is common at the Zambezi headwaters [ANG].

Hylarana galamensis (Dumèril & Bibron 1841)

Galam Swamp Frog

This strongly aquatic frog ranges from Senegal east to S Somalia, south to the Save River in Mozambique, and west to Malawi and N Zambia, including the Bangweulu Swamps (Fig. 6.25) [NS].

Hildebrandtia ornata (Peters 1878)

Ornate Burrowing Frog

This beautiful frog ranges from Kenya south to Mozambique and west to S Angola and N Namibia [EAS]. It inhabits open savanna and breeds in ephemeral pans.

Ptychadena subpunctata (Bocage 1866)

Spot-bellied Ridged-Frog

This large species has a wide range centred on the swamps and river backwaters of the Upper Zambezi and the Okavango Delta, extending into Angola and S DRC (Fig. 6.25) [ANG].

Ptychadena oxyrhynchus (A. Smith 1849)

Sharp-snouted Ridged-Frog

This frog ranges through moist savanna woodlands from Senegal to the Eastern Cape Province of South Africa [NS]. It breeds in shallow pools along streams or on rock outcrops.

Ptychadena anchietae (Bocage 1867)

Plain Ridged-Frog

This species has a wide range through dry savannas from Ethiopia south to KwaZulu-Natal and west to Angola [EAS]. Its usual habitat is the bare margins of 'sand rivers' where it takes to the water when disturbed. It takes refuge under debris deposited by floodwaters.

Ptychadena obscura (Schmidt & Inger 1959)

Obscure Ridged Frog

Similar to the previous species, but restricted to the SE DRC and N Zambia [COB].

Ptychadena mascareniensis (Dumèril & Bibron 1841)

Mascarene Ridged-Frog

This savanna species has a patchy distribution from Sierra Leone east to Egypt and south to Kwazulu-Natal (Fig. 6.26) [NS], it also occurs on Madagascar, Mascarene and Seychelles Islands. This frog is restricted to swamps and marshes.

Ptychadena porosissima (Steindachner 1867)

Striped Ridged-Frog

This small species inhabits uplands from Ethiopia and Uganda south to the Eastern Cape Province of South Africa and west to Angola [EAS]. It lives in open grasslands and dambos.

Ptychadena grandisonae Laurent 1954

Grandison's Ridged-Frog

This species ranges from NE Angola through Zambia to E DRC and Rwanda [ANG].

Ptychadena upembae (Schmidt & Inger 1959)

Upemba Ridged-Frog

This species has been recorded from Angola, S DRC, Zambia and Malawi [ANG].

Ptychadena uzungwensis (Loveridge 1932)

Udzungwe Ridged Frog

This frog inhabits upland grasslands from Rwanda south to the Soutpansberg, extending west to E Angola (Fig. 6.27) [EAS].

Ptychadena pumilio (Boulenger 1920)

Dwarf Ridged-Frog

This small species has a patchy distribution in moist savanna from Senegal east to DRC and south to Maputaland [NS]. It is unusual in being very active in the day time.

Ptychadena guibei Laurent 1954

Guibe's Ridged-Frog

This small species has a patchy distribution from Angola east to C Mozambique and north to S DRC [ANG]. It inhabits moist grassland and savanna, especially in dambos.

Ptychadena mossambica (Peters 1854)

Mozambique Ridged-Frog

This short-legged species occurs from Kenya and Uganda south to Maputaland, west to Zambia the E Caprivi and Botswana [EAS]. It is common along sand rivers (with *P. anchietae*) and on some floodplains.

Ptychadena schillukorum (Werner 1907)

Nile Ridged-Frog

This short-legged species ranges from the White Nile south to the Pungwe Flats in C Mozambique and west to Ghana (Fig. 6.26) [NS]. It inhabits floodplains and Loveridge (1953b) found specimens "sunken in damp sand under debris deposited on sand bars by the shrinking Zambezi River (near Tete)". Males call while floating in the water.

Ptychadena mapacha Channing 1993

Mapacha Ridged-Frog

This short-legged species is presently known only from the E Caprivi near Katima Mulilo (Channing 1993) [CAP].

Phrynobatrachus acridoides (Cope 1867)

Zanzibar Puddle-Frog

This small frog inhabits lowland savannas from West Africa to Somalia and south to Maputaland, extending westwards into Malawi and E Zimbabwe [NS]. It is abundant on the Pungwe Flats and other floodplains.

Phrynobatrachus natalensis (A. Smith 1849)

Natal Puddle-Frog

This species occurs throughout savanna areas south of the Sahara [NS], except where replaced by *P. acridoides*. It is usually associated with permanent shallow water.

Phrynobatrachus mababiensis FitzSimons 1932

Mababe Dwarf Puddle-Frog

This very small species has a wide range in E and S Africa [EAS] and is usually sympatric with one of the previous two species.

Phrynobatrachus parvulus (Boulenger 1905)

Angola Dwarf Puddle-Frog

This little frog occurs in highland areas from Angola and DRC east to Tanzania, Malawi and E Zimbabwe [ANG]. It inhabits moist savanna and margins of montane forest, being common at the margins of weed-choked pools.

Cacosternum boettgeri (Boulenger 1882)

Boeettger's Dainty Frog

This pretty little frog ranges from Ethiopia to South Africa, but avoids the tropical lowlands and mountain ranges [CPS].

RHACOPHORIDAE

Chiromantis xerampelina Peters 1854

Southern Foam-nest Frog

This large tree frog occurs throughout the East African lowlands from coastal Kenya south to Maputaland and west to E Botswana and the E Caprivi [EAS]. It is particularly common in mopane woodland. The foam nest is whipped up from mucus produced with the eggs by the female, assisted by one or more males.

HYPEROLIIDAE

Leptopelis flavomaculatus (Günther 1864)

Yellow-spotted Forest Tree-Frog

This large tree frog ranges from coastal Kenya south to C Mozambique, inland to Malawi and the eastern escarpment in Zimbabwe [EAS]. It is usually found in lowland forests near streams and it has a distinctive cat-like drawn-out "meeeow" call, with males usually calling from leaves or branches three or four metres above ground level.

Leptopelis broadleyi Poynton 1985

Triad Tree-Frog

This small species inhabits N and C Mozambique, just entering S Malawi and E Zimbabwe. Males call from trees and bushes at a height of one to two metres and have a distinctive triad "meow-meow" call.

Leptopelis mossambicus Poynton 1985

Mozambique Tree-Frog

This moderate sized tree frog ranges from S Malawi south through Mozambique, SE Zimbabwe, NE South Africa and Swaziland to Maputaland (Fig. 6.28) [EAS]. Males call from reedbeds or low shrubs, the call being an abrupt "cluck".

Leptopelis parbocagii Poynton & Broadley 1987

Upemba Burrowing-Frog

This species inhabits upland regions from Angola east through S DRC and N Zambia to Malawi and N Mozambique (Fig. 6.28) [ANG]. Males call from the ground or low vegetation.

Leptopelis bocagii (Günther 1864)

Bocage's Burrowing-Frog

This 'burrowing tree frog' inhabits upland savannas from Ethiopia south to Zimbabwe (Fig. 6.28) [CPS]. It spends the dry season underground, and when the rains break the males initially begin calling from underground and then from ground level. The call is a brief "cluck".

Kassina maculata (Duméril 1853)

Red-legged Pan Frog

This large frog inhabits the East African lowlands from Kenya south to KwaZulu-Natal (Fig. 6.29) [EAS]. It breeds in shallow pans and lagoons, the males calling while floating in the water. During the dry season, these frogs may often be found aestivating in banana axils.

Kassina kuvangensis (Monard 1937)

Kuvangu Running-Frog

This moderate-sized frog has a restricted range from S Angola to NW Zambia (Fig. 6.29) [OKO]. They call from shallowly-flooded grasslands. The large tadpoles are spectacularly mottled in black and yellow.

Kassina senegalensis (Duméril & Bibron 1841)

Senegal Running-Frog

This small species occurs throughout tropical savannas south of the Sahara [NS]. It breeds in shallow ephemeral pans and pools, the males calling from under the shelter of grass tufts. These frogs aestivate under rocks and logs and within termitaria.

Afrixalus brachycnemis (Boulenger 1896)

Malawi Spiny Reed-Frog

This small savanna reed frog ranges from coastal Kenya to S Malawi [EAS]. The males call from grass or reeds standing in shallow water.

Afrixalus delicatus Pickersgill 1984

Kwazulu Spiny Reed-Frog

This tiny reed frog inhabits a narrow coastal strip from the Zambezi Delta south to Durban [LZ]. Its habitats includes coastal bush and grassland marshes and swamp forests (Pickersgill 1984).

Afrixalus crotalus Pickersgill 1984

Rattling Spiny Reed-Frog

This species ranges from SE Tanzania through S Malawi, N and C Mozambique into E Zimbabwe [EAS]. Abundant on floodplains and pans in savanna.

Afrixalus wittei (Laurent 1941)

Witte's Spiny Reed-Frog

This species ranges from N Angola, S DRC and W and N Zambia to SW Tanzania [COB]. It inhabits moist savannas.

Afrixalus fornasinii (Bianconi 1849)

Fornasini's Spiny Reed-Frog

This larger species ranges from Kenya south to KwaZulu-Natal, extending into Malawi and E Zimbabwe [EAS]. Common in reedbeds.

Hyperolius tuberilinguis A. Smith 1849

Tinker Reed-Frog

This reed frog inhabits the eastern lowlands from Kenya to KwaZulu-Natal, extending into Malawi and E Zimbabwe [EAS]. Common in reedbeds surrounding swamps and bordering rivers.

Hyperolius pictus Ahl 1931

Variable Montane Reed-Frog

This reed frog is restricted to the highlands of SW Tanzania and N Malawi [EEN]. It is common around small pools and streams on the Nyika Plateau and during the day can be found sitting on heaths and sedges about a metre above water level (Stewart & Wilson 1966).

Hyperolius quinquevittatus quinquevittatus Bocage 1866

Five-lined Reed-Frog

This species ranges from the Angola highlands through SE DRC, N Zambia and Malawi to S Tanzania [ANG]. It occurs in swampy grassland.

Hyperolius quinquevittatus mertensi Poynton 1964

Mertens' Reed-Frog

This small subspecies replaces the typical form on the Nyika Plateau [EEM], living on short grasses and sedges and breeding in small pools between tussocks (Stewart & Wilson 1966).

Hyperolius kivuensis Ahl 1931

Kivu Reed-Frog

This species inhabits moist savanna woodlands from Uganda south to S Zambia [CPS].

Hyperolius argus Peters 1854

Argus Reed-Frog

This attractive species inhabits the eastern lowlands from S Somalia south to Durban, entering S Malawi and E Zimbabwe [EAS]. The preferred habitat is large bodies of still water such as lagoons and backwaters of big rivers. Males prefer calling from horizontal surfaces such as lily pads and emergent rocks.

Hyperolius puncticulatus (Pfeffer 1893)

Golden Sedge-Frog

This species inhabits forested areas from coastal Kenya and Tanzania, through the southern highlands to S Malawi [EAS]. In Mugesse Forest on the Misuku Hills they were found sitting on leaves 1-2 m above the ground. Loveridge (1953d) gives the habitat as "montane meadows", but reports that a series was taken in wild bananas in the Matipa Forest on the Misuku Mountains, while two males were caught at the foot of Mulanje Mountain while calling from grass and sedges in a swamp (Loveridge 1953b).

Hyperolius mitchelli Loveridge 1953

Mitchell's Sedge-Frog

This attractive species ranges from the Usambara Mountains in NE Tanzania south through Malawi to C Mozambique [EAS]. The types were collected in a banana grove near the shore of Lake Malawi just north of Mtimbuka (Loveridge 1953b). At Maforga, the southernmost locality, they were calling from shrubs beside a small marshy stream in an area of forest/savanna mosaic (Poynton & Broadley 1987).

Hyperolius spinigularis Stevens 1971

Spiny-throated Sedge-Frog

This small sedge frog was described from the Chisambo Tea Estate at the foot of Mulanje Mountain. It is otherwise only known from the East Usambara Mountains in NE Tanzania [MEA]. The species prefers rather overgrown dambo areas in protected areas.

Hyperolius pusillus (Cope 1862)

Water-lily Frog

This small species ranges from S Somalia to the Transkei [EAS]. It inhabits open pans in savanna and males call from lily pads.

Hyperolius nasutus Günther 1864

Günther's Sharp-snouted Reed-Frog

This small species occurs throughout sub-Saharan tropical savannas [EAS]. Males call from reeds, sedges and grass stems well above water level.

Hyperolius benguellensis (Bocage 1893)

Benguela Sharp-snouted Reed-Frog

This closely related species has a patchy distribution from Angola and N Namibia east to Malawi and Zimbabwe [WS].

Hyperolius viridiflavus complex

This group of reed frogs has long been considered a taxonomic nightmare (Poynton & Broadley 1987), but their relationships are now being investigated using DNA sequencing (Wieczorec, Drewes & Channing, in prep.). The following taxonomic arrangement is still provisional, as tissue samples have not yet been collected for many of these taxa.

Hyperolius marmoratus taeniatus Peters 1854

Striped Reed-Frog

This frog inhabits the Mozambique plain south to Lake St. Lucia, extending into S Malawi and NE and S Zimbabwe [EAS]. Abundant in reedbeds surrounding swamps or along rivers.

Hyperolius alborufus Laurent 1964

Cazombo Reed-Frog

This form is restricted to the Upper Zambezi headwaters in NW Zambia and adjacent Angola [ZHW].

Hyperolius angolensis Steindachner 1867

Angolan Reed-Frog

This species ranges from E Angola and N Namibia into W Zambia and N Botswana [ANG]. Channing & Griffin (1993) treated *H. angolensis* as a full species because its advertisement call differs from that of *H. marmoratus*.

Hyperolius swynnertoni broadleyi Poynton 1963

Broadley's Reed-Frog

This handsomely striped reed frog inhabits the Eastern Highlands and central plateau regions of Zimbabwe, with a relict population on Gorongosa Mountain in Mozambique [ZIM].

Hyperolius marginatus marginatus Peters 1854

Margined Reed-Frog

This form has a curious range from N Malawi and E Zambia through the W Mozambique pedicle and along the Middle Zambezi Valley and escarpment to the Botswana border in the Hwange National Park [MZ].

Hyperolius marginatus albofasciatus Hoffman 1944

White-striped Reed-Frog

This subspecies is restricted to the uplands of S Malawi and N Mozambique [EEM].

Hyperolius pyrrhodictyon Laurent 1965

Kafue Flats Reed-Frog

This reed-frog is restricted to the Kafue Flats and environs [KAF] and is distinguished by a bold red ventral network (Laurent 1965).

Hyperolius melanoleucus Laurent 1941

Black and White Reed-Frog

This form extends from the highlands of extreme SE DRC south through the upper Kafue tributaries to the Lusaka area [COB].

Hyperolius nyassae Ahl 1931

Nyasa Reed-Frog

This form is restricted to the reed beds and swamps along the northern shores of Lake Malawi [MAL].

6.5 CONSERVATION

6.5.1 Wetlands of special interest

Barotse Floodplain

The central Barotse floodplain covers an area of up to 7500 km². Although largely covered with grass, there are isolated clumps of trees (especially on termitaria) which provide suitable habitat for arboreal reptiles, particularly those snakes that prey upon birds eggs and fledglings. The Barotse floodplain has been a relatively stable area since the early Tertiary (c. 50 million years BP) and consequently may have the richest herpetofauna, as it includes elements of the Kalahari fauna and two vicariant endemic species, all the elements of the palaeo-Upper Zambezi wetland fauna, and elements from the Angola highlands and Congo Basin, in addition to widespread savanna species entering from the east. The many fossorial and terrestrial reptiles inhabiting the Barotse floodplains make a mass migration to the woodlands when the Zambezi is in flood (R.G. Japp, pers. comm.) or else retreat to the emergent termitaria (C.R. Owen, pers. comm.).

Chobe - Linyanti System

During the Quaternary this section of the mid-Zambezi trough contained a palaeo-Lake Caprivi, linked by the Chobe River to Lake Liambezi and the Kwando/Linyanti swamps (Shaw & Thomas 1988). This swamp area has been a major barrier to some fossorial reptiles, especially amphisbaenians. This floodplain system is linked to the southern Barotse floodplain, so it has a similar herpetofauna. The area is vulnerable to dessication, being largely dependent on high Zambezi floods backing up into it.

Lower Shire River

The floodplains and marshes in this area are densely populated and heavily cultivated on the Malawi side of the river and only the permanently flooded core of the Elephant Marsh is likely to remain intact. With the development of irrigation schemes, the expansion of sugar plantations and rice paddies are major threats to wetland habitats. The herpetofauna is similar to that of the Zambezi Delta and the Pungwe Flats.

Zambezi Delta

The present Zambezi Delta is very young, dating back only to the Pleistocene. The previous course turned south through the Urema trough and Pungwe Flats to reach the sea near Beira. Despite the delta being the 'core area' of the Lower Zambezi ecosystem, its herpetofauna remains poorly known. It has a wide range of habitats and should support a diverse herpetofauna, including many of the species presently known from the Lower Shire River and the Pungwe Flats.

Lake Bangweulu & Chambeshi River

The herpetofauna of this huge area of open lake, rivers, swamps and floodplains remains poorly known, but undoubtedly rivals that of the Barotse floodplain in richness. It apparently has most of the palaeo-Upper Zambezi herpetofauna in addition to many elements from the Angola highlands and the Congo Basin. It is presently linked to Lake Mweru by the Luapula River, but the presence of *Limnophis bangweolicus* in the Mweru Wantipa indicates that this marshy area was formerly linked to Lake Bangweulu, perhaps via the Chambeshi River. The Lake Bangweulu complex is clearly a key to our understanding of the zoogeography of the Zambezi Basin wetlands and extensive fieldwork is required to improve our knowledge of the herpetofauna. The lake could prove to be a southern stronghold of the Slender-snouted Crocodile (*Crocodylus cataphractus*), which is under threat throughout most of its range.

6.5.2 Species of conservation interest

Eumecia johnstoni

Nyika Serpentiform Skink

This elongate skink is only known from the type specimen, collected over 100 years ago on the Nyika Plateau. It may now be extinct due to grass fires, but may still survive in permanently wet swampy areas, where it would be difficult to find.

Proatheris superciliaris

Eyebrow Viper

This near-endemic monotypic genus appears to be restricted to a floodplain habitat and appears to be close to the primitive stock that gave rise to the arboreal bush vipers of the genus *Atheris*. It could come under pressure through increasing cultivation of flood plains for rice, which is apparent near Beira.

Crotaphopeltis barotseensis

Barotse Water Snake

This small back-fanged snake seems to more or less restricted to papyrus swamps of the Palaeo-Upper Zambezi system. Its position is secure unless any way of removing papyrus on a large scale is developed.

Hemisus barotseensis

Barotse Snout-burrowing Frog

This small frog is a Barotse floodplain near-endemic, but does not seem to threatened in any way.

Ptychadena mapacha

Mapacha Ridged-Frog

This species is at present known only from the East Caprivi wetlands, so its status is uncertain.

Hyperolius marmoratus pyrrhodictyon

Kafue Reed-Frog

This frog is endemic to the Kafue Flats and is likely to prove to be a good species. It could be at risk during the tadpole stage due to agricultural pollution from fertilisers and insecticides.

6.5.3 Sites of conservation interest

Most sites consist of large and complex areas of open water, swamps and floodplains, making it impossible to accurately map distributions of reptiles and amphibians or to determine sites particularly worthy of conservation. In such cases the selection of such sites will have to be based on habitat, i.e. vegetation types. An exception is in northern Mwinilunga District, where wetland areas are on a much smaller scale. Here a case could perhaps be made for a conservation area extending from the forested Zambezi source close to the DRC border, westwards across the Nyambala Plain and the watershed between the Upper Zambezi tributaries and the Luakela River (an affluent of the Lunga River, which in turn is a tributary of the Kabompo River) to the forested Kasombu (Isombo) stream where it flows into Angola.

6.6 INTRODUCTION OF REPTILES INTO DAMS IN THE MIDDLE ZAMBEZI

Few reptiles can be considered important natural resources. The Nile Crocodile is already being farmed for the production of skins, meat and curios. All the chelonians are used for food, but the most important is the Zambezi Flap-shelled Turtle (*Cycloderma frenatum*) which provides quite a lot of meat (females attain a carapace length of 56 cm). Females lay around 15-25 hard shelled eggs about 35 mm in diameter, which are eaten by the Yao along the southern shores of Lake Malawi (Loveridge 1953a). These turtles feed largely on aquatic snails and bivalves. The latter are now superabundant in Lake Kariba, where the 'fossilised' trunks of submerged trees provide a good substrate for them (Kenmuir 1978). The situation is presumably similar in Lake Cabora Bassa. It is recommended that these artificial impoundments could be enriched by the introduction of *Cycloderma* from southern Lake Malawi (or the Lower Zambezi). The eggs could be collected and flown to a Zimbabwean crocodile farm for incubation, the hatchlings being released in the estuaries in the Matusadona National Park.

6.7 REFERENCES

Angel, M.F. (1920). Liste de reptiles du Haut-Zambèze et de l'Afrique australe. Description d'une espèce nouvelle du genre *Monopeltis. Bull. Musée Nat. Hist. Natur., Paris* **26**(7): 614-617. Angel, M.F. (1921). Reptiles du Haut-Zambèze et de l'Afrique australe. Description d'une espèce et d'une variété nouvelles. *Bull. Musée Nat. Hist. Natur., Paris* **27**(1): 42-44.

- Auerbach, R.D. (1987). *The Amphibians and Reptiles of Botswana*. Mokwepa Consultants, Gaborone. Blake, D.K. (1974). The rearing of crocodiles for commercial and conservation purposes in Rhodesia. *Rhod. Sci. News* 8(10): 315-324.
- Blake, D.K. & Loveridge, J.P. (1975). The role of commercial crocodile farming in crocodile conservation. *Biol. Conserv.* **8**: 261-272.
- Bogert, C.M. (1940). Herpetological results of the Vernay Angola Expedition, with notes on African reptiles in other collections. Part I Snakes, including an arrangement of African Colubridae. *Bull. Amer. Mus. Nat. Hist.* **77**(1): 1-107.
- Boulenger, G.A. (1897). A list of the reptiles and batrachians collected in northern Nyasaland by Mr. Alex. Whyte, F.Z.S., and presented to the British Museum by Sir Harry H. Johnston, K.C.B.; with descriptions of new species. *Proc. Zool. Soc. London* **1897**: 800-803.
- Branch, W.R. & Haagner, G.V. (1993). The skink *Mabuya ivensii*: new records from Zambia and Zaire, and the status of the subspecies *septemlineata* Laurent 1964 and the genus *Lubuya* Horton 1972. *Amphibia Reptilia* **14**: 105-115.
- Broadley, D.G. (1962). On some reptile collections from the north-western and north-eastern districts of Southern Rhodesia, 1958-61, with descriptions of four new lizards. *Occ. Papers Nat. Mus. S. Rhod.*, Ser. B (Nat. Sci.) **3**(26): 787-843.
- Broadley, D.G. (1963a). An expedition to Tete and south Nyasaland. *J. Herp. Assoc. Rhod.* **20**: 18-26.
- Broadley, D.G. (1963b). A report on the opportunity for zoological collecting afforded by the Beira-Feruka pipe-line project. *H.A.R. Newsletter* **1**: 1-3.
- Broadley, D.G. (1964). The second Umtali Museum expedition to Mozambique 1963. *J. Herp. Assoc. Rhod.* **22**: 13-16.
- Broadley, D.G. (1967). A review of the genus *Lycodonomorphus* Fitzinger (Serpentes: Colubridae) in southeastern Africa, with a key to the genus. *Arnoldia (Rhodesia)* **3**(16): 1-9.
- Broadley, D.G. (1968). A new species of *Crotaphopeltis* (Serpentes: Colubridae) from Barotseland, Zambia. *Fieldiana, Zoology* **51**(10): 135-139.
- Broadley, D.G. (1971a). A revision of the African snake genera *Amblyodipsas* and *Xenocalamus* (Colubridae). *Occ. Papers Nat. Mus. Rhod.*, Ser. B **4**(33): 629-697.
- Broadley, D.G. (1971b). The reptiles and amphibians of Zambia. The Puku 6: 1-143.
- Broadley, D.G. (1971c). The National Museums of Rhodesia expedition to Malawi, November-December, 1970. *J. Herp. Assoc. Afr.* 7: 24-35.
- Broadley, D.G. (1974). A review of the *Mabuya maculilabris* group in south-eastern Africa (Sauria: Scincidae). *Arnoldia (Rhodesia)* **6**(23): 1-10.
- Broadley, D.G. (1975). A review of the *Mabuya lacertiformis* complex in South Africa (Sauria: Scincidae). *Arnoldia (Rhodesia)* **7**(18): 1-16.
- Broadley, D.G. (1978). A revision of the genus *Platysaurus* A. Smith (Sauria: Cordylidae). *Occ. Papers Nat. Mus. & Monum. Rhod.*, Ser. B (Nat. Sci.) **6**(4): 129-185.
- Broadley, D.G. (1979). Problems presented by geographical variation in the African Vine snakes, genus *Thelotornis. S. Afr. J. Zool.* **14**(3): 125-131.
- Broadley, D.G. (1981). A review of the genus *Pelusios* Wagler in southern Africa (Pleurodira: Pelomedusidae). *Occ. Pap. Nat. Mus. & Mon.* **6**(9): 633-686.
- Broadley, D.G. (1983). Records of two species of *Grayia* (Serpentes: Colubridae) from Zambia. *Black Lechwe* (new series) **5**: 21-23.
- Broadley, D.G. (1991). The herpetofauna of northern Mwinilunga District, northwestern Zambia. *Arnoldia (Zimbabwe)* **9**(37): 519-538.
- Broadley, D.G. (1992). The savannah species of *Kinixys* (Testudinidae). *J. Herpet. Assoc. Afr.* **40**: 12-13.

- Broadley, D.G. (1996a). A revision of the genus *Lycophidion* Fitzinger (Serpentes: Colubridae) in Africa south of the equator. *Syntarsus* **3**: 1-33.
- Broadley, D.G. (1996b). A review of the tribe Atherini (Serpentes: Viperidae) with the descriptions of two new genera. *Afr. J. Herp.* **45**(2): 40-48.
- Broadley, D.G. (1998). A review of the African *Elapsoidea semiannulata* complex (Serpentes: Elapidae). *Afr. J. Herp.* **47**(1): 13-23.
- Broadley, D.G. & Blake, D.K. (1979). A check list of the reptiles of the National Parks and other conservation areas of Zimbabwe-Rhodesia. *Arnoldia(Zimbabwe-Rhodesia)* **8**(35): 1-15.
- Broadley, D.G. & Pitman, C.R.S. (1960). On a collection of snakes taken in Northern Rhodesia by Monsieur H. J. Bredo. *Occ. Papers Nat. Mus. S. Rhod.*, Ser. B, **3**(24): 438-451.
- Broadley, D.G. & Wallach, V. (1997). A review of the worm snakes of Mozambique (Serpentes: Leptotyphlopidae), with the description of a new species. *Arnoldia Zimbabwe* **10**(11): 111-119.
- Bruton, M.N. & Haacke, W.D. (1980). The reptiles of Maputaland. In: *Studies on the Ecology of Maputaland* (edited by Bruton, M.N. & Cooper, K.H.), pp. 251-287. Rhodes University, Grahamstown & Wildlife Society, Durban.
- Channing, A. (1993). A new grass frog from Namibia. S. Afr. J. Zool. 28(3): 142-145.
- Channing, A., Du Preez, L. & Passmore, N. (1994). Status, vocalisation and breeding biology of two species of African bullfrogs (Ranidae: *Pyxicephalus*). *J. Zool.*, *London* **234**: 141-148.
- Channing, A. & Griffin, M. (1993). An annotated checklist of the frogs of Namibia. *Madoqua* **18**(2): 101-116.
- Cott, H.B. (1934). The Zoological Society's expedition to the Zambezi, 1927: No.5 On a collection of lizards, mainly from Portuguese East Africa, with descriptions of new species of *Zonurus*, *Monopeltis*, and *Chirindia*. *Proc. Zool. Soc. Lond.* **1934**: 145-173.
- Cott, H.B. (1935). The Zoological Society's expedition to the Zambezi, 1927: No.6 On a collection of snakes from Portuguese East Africa. *Proc. Zool. Soc. Lond.* **1934**(4): 963-975.
- Cracraft, J. (1997). Species concepts in systematics and conservation biology an ornithological viewpoint. In: *Species: the Units of Biodiversity* (edited by Claridge, M.F., Dawah, H.A. & Wilson, M.R.), pp. 325-339. Chapman & Hall, London.
- Dudley, C.O. (1978). The herpetofauna of the Lake Chilwa Basin. Nyala 4(2): 87-99.
- FitzSimons, V. (1935). Scientific results of the Vernay-Lang Kalahari Expedition, March to September, 1930. *Ann. Transv. Mus.* **16**(2): 295-397.
- FitzSimons, V. (1958). On a small collection of reptiles and amphibians from the Inyanga District, S. Rhodesia. *Occ. Papers Nat. Mus. S. Rhod.* Series B (Natural Sciences) **3**(22): 206-214
- Günther, A. (1864). Report on a collection of reptiles and fishes made by Dr. Kirk in the Zambesi and Nyassa regions. *Proc. Zool. Soc. London* **1864**: 303-314.
- Günther, A. (1893). Report on a collection of reptiles and batrachians transmitted by Mr. H.H. Johnston, C.B., from Nyassaland. *Proc. Zool. Soc. London* **1892**: 555-558.
- Günther, A. (1894). Second report on the reptiles, batrachians, and fishes transmitted by Mr. H.H. Johnston, C.B., from British Central Africa. *Proc. Zool. Soc. London* **1893**: 616-628.
- Haacke, W.D. (1982). *Bufo lemairii* Boulenger, 1901, a new amphibian record for southern Africa. *J. Herpetol. Assoc. Afr.* **27**: 11-12.
- Haacke, W. (1997). Systematics and biogeography of the southern African scincine genus *Typhlacontias* (Reptilia: Scincidae). *Bonner Zool. Beit.* **47**(1-2): 139-163.
- Hutton, J.M. (1984). The population ecology of the Nile Crocodile, *Crocodylus niloticus* Laurenti, 1768, at Ngezi, Zimbabwe. Unpublished Ph D thesis, University of Zimbabwe.
- Kenmuir, D.H.S. (1978). A Wilderness Called Kariba: the wildlife and natural history of Lake Kariba. Wilderness Publishers, Bulawayo.

- Laurent, R.F. (1956). Contribution à l'Herpétologie de la Région des Grands Lacs de l'Afrique centrale. *Ann. Musée Royal du Congo Belge* Sér. 8vo, Sci. Zool. **46**: 1-390.
- Laurent, R.F. (1957). Genres *Afrixalus* et *Hyperolius* (Amphibia Salientia). In: *Exploration du Parc National de l'Upemba Mission G. F. de Witte* **42**: 1-47.
- Laurent, R.F. (1965). The geographical variation of the frog *Hyperolius marmoratus* (Family Hyperoliidae) in Rhodesia, Nyasaland and Tanganyika. *Breviora* **216**: 1-9.
- Loveridge, A. (1933). Reports on the scientific results of an expedition to the southwestern highlands of Tanganyika Territory. I. Introduction and Zoögeography. *Bull. Mus. Comp. Zool., Harvard* **75**: 1-43.
- Loveridge, A. (1953a). Zoological results of a fifth expedition to East Africa. III Reptiles from Nyasaland and Tete. *Bull. Mus. Comp. Zool., Harvard* **110**(3): 141-322.
- Loveridge, A. (1953b). Zoological results of a fifth expedition to East Africa. IV Amphibians from Nyasaland and Tete. *Bull. Mus. Comp. Zool., Harvard* **110**(4): 323-406.
- Loveridge, A. (1953c). Herpetological results of the Berner-Carr entomological survey of the Shire Valley, Nyasaland. *Quart. J. Florida Acad. Sci.* **16**: 139-150.
- Loveridge, A. (1953d). Zoological results of a fifth expedition to East Africa: VII Itinerary and conclusions. With an appendix of avifauna by C.W. Benson. *Bull. Mus. Comp. Zool., Harvard* **110**(7): 444-487.
- Main, M. (1992). Zambezi: Journey of a River. Southern Book Publishers, Halfway House.
- Mayden, R.L. (1997). A hierarchy of species concepts: the denouement in the saga of the species problem. In: *Species: the Units of Biodiversity* (edited by Claridge, M.F., Dawah, H.A. & Wilson, M.R.), pp. 381-424. Chapman & Hall, London.
- Mertens, R. (1937). Reptilien und Amphibien aus dem südlichen Inner-Afrika. *Abhandlungen der Senckenbergischen Narurforschenden Gesellschaft* **435**: 1-23.
- Pasteur, G. (1964). Recherches sur l'Évolution des Lygodactyles, lézards Afro-Malagaches actuels. *Traveaux de l'Institut Scientifique Chérifien*, Série Zoologie **29**: 1-132.
- Peters, W.C.H. (1854). Diagnosen neuer Batrachier, welche zusammem mit der früher (24. Juli und 17. August) gegebenen Übersicht der Schlangen und Eidechsen mitgetheilt werden. Bericht über die zur Bekanntmachunggeeigigneten Verhandlungen der königlich-preussischen Akadamie der Wissenscaften zu Berlin, 1854: 614-628.
- Peters, W.C.H. (1882). Naturwissenscaftliche Reise nach Mossambique auf Befehl seiner Majestät des Königs Friedrich Wilhelm IV. In den Jahren 1842 bis 1848 ausgeführt von Wilhelm C.H. Peters. G. Reimer, Berlin.
- Pickersgill, M. (1984). Three new *Afrixalus* (Anura: Hyperoliidae) from southeastern Africa. *Durban Mus. Novit.* **13**(17): 203-220.
- Pike, R. (1964). Poisonous snakes .. Some notes on the many reptiles found in the Lake Bangweulu District. *Black Lechwe* **3**(6): 31-41.
- Pitman, C.R.S. (1934). Checklist of the Reptilia and Amphibia occurring and believed to occur in Northern Rhodesia. A report on a faunal survey of Northern Rhodesia with especial reference to game, elephant control and National Parks. Northern Rhodesia Government, Livingstone.
- Poynton, J.C. (1980). The amphibia of Maputaland. In: *Studies on the Ecology of Maputaland* (edited by Bruton, M.N. & Cooper, K.H.). pp. 245-250. Rhodes University, Grahamstown & Wildlife Society, Durban.
- Poynton, J.C. & Broadley, D.G. (1985a). Amphibia Zambesiaca 1: Scolecomorphidae, Pipidae, Microhylidae, Hemisidae, Arthroleptidae. *Ann. Natal Mus.* **26**(2): 503-553.
- Poynton, J.C. & Broadley, D.G. (1985b). Amphibia Zambesiaca 2: Ranidae. *Ann. Natal Mus.* **27**(1): 115-181.
- Poynton, J.C. & Broadley, D.G. (1987). Amphibia Zambesiaca 3: Rhacophoridae and Hyperoliidae. *Ann. Natal Mus.* **28**(1): 161-229.

- Poynton, J.C. & Broadley, D.G. (1988). Amphibia Zambesiaca 4: Bufonidae. *Ann. Natal Mus.* **29**(2): 447-490.
- Poynton, J.C. & Broadley, D.G. (1991). Amphibia Zambesiaca 5: Zoogeography. *Ann. Natal Mus.* **32**: 221-277.
- Roux, J. (1907). Sur quelques reptiles Sud-Africains. Rev. Suisse Zool. 15: 75-86.
- Schmidt, K.P. &Inger, R.F. (1959). Amphibians. Exploration du Parc National de l'Upemba: Mission G.F. De Witte No. 56. Institut des Parcs Nationaux du Congo Belge, Brussels.
- Shaw, P.A. & Thomas, D.S.G. (1988). Lake Caprivi: a late Quaternary link between the Zambezi and middle Kalahari drainage systems. *Zeitschrift für Geomorph. N.F.* **32**(3): 329-337.
- Simbotwe, M.P. & Patterson, J.W. (1983). Ecological notes and provisional checklist of amphibians and reptiles collected from Lochinvar National Park, Zambia. *Black Lechwe (new series)* **4**: 17-22.
- Stevens, R.A. (1974). An annotated checklist of the amphibians and reptiles known to occur in southeastern Malawi. *Arnoldia (Rhodesia)* **6**(30): 1-22.
- Stewart, M.M. (1967). *Amphibians of Malawi*. State University of New York Press, New York. Stewart, M.M. & Wilson, V.J. (1966). Herpetofauna of the Nyika Plateau (Malawi and Zambia). *Ann. Natal Mus.* **18**(2): 287-313.
- Sweeney, R.C.H. (1961). Snakes of Nyasaland. Nyasaland Society, Zomba.
- Thomas, D.S.G. & Shaw, P.A. (1988). Late Cainozoic drainage evolution in the Zambezi basin: geomorphological evidence from the Kalahari rim. *J. Afr. Earth Sci.* 7(4): 611-618.
- Thomas, D.S.G. & Shaw, P.A. (1991). *The Kalahari Environment*. Cambridge University Press, Cambridge.
- Witte, G.F.de (1953). Reptiles. In: *Exploration du Parc National de l'Upemba Mission G. F. de Witte* **6**: 1-322.

Back to Contents

Table 6.1. Checklist of the reptiles and amphibians of wetlands in the Zambezi Basin and outside.

Habitat aquatic status: aq - fully aquatic; sa - semi-aquatic; fp - typically inhabiting floodplains; (blank) - migrant onto dry floodplains.

CPS - Central Plateau savanna; EAS - East African savanna; ECF - East African coastal forest; EE - Eastern Escarpment [suffix letters: M Malawi; Range clusters: ANG - Angola Highlands eastwards; BAR - Barotse near-endemic; CAP - Caprivi near-endemic; COB - Congo Basin; Cluster

N North; S South; X trans-Zambezi; Z Zimbabwe]; KAF - Kafue Flats endemic; KAL - Kalahari; LZ - Lower Zambezi;

MAL - Lake Malawi north shoreline; MZ - mid-Zambezi valley; NS - northern savanna; PAN - pan-African south of Sahara; PUN - Pungwe Flats; PUZ - palaeo-Upper Zambezi; SS - southern savanna; WS - western savanna.

Wetland areas: Zhw - Zambezi headwaters; Bar - Barotse floodplains; Cho - Chobe/E Caprivi; Oka - Okavango Delta; Ban - Bangweulu swamps;

Del - Zambezi Delta; Pun - Pungwe Flats; Upe - Upemba swamps & environs; Mwe - Lake Mweru & Mweru Wantipa; Map - Maputaland. Kaf - Kafue Flats; Kar - Lake Kariba; Chv - Lake Chivero; Nya - Nyanga National Park; MRP - Misuku/Rungwe/Poroto mountains; Nyk = Nyika Plateau; Mal - Lake Malawi shoreline; Mul - Mulanje Mountain; Chi - Lake Chilwa; LSh - Lower Shire valley;

Species	Habitat Cluster	Cluster										Area									
			Head	Bar	Cho	Oka	Ban k	kaf K	ar	hv Ny	Cho Oka Ban Kaf Kar Chv Nya MRP Nyk Mal Mul Chi LSh Del	P Nyk	Mal	Mul	Chi	LSh	Del	Pun Upe Mwe Map	Jpe	we 1	Мар
REPTILIA																					
TESTUDINES																					
Pelomedusidae																					
Pelomedusa subrufa	sa	PAN		X	X	X							X			X	X		X	X	X
Pelusios nanus	be	ANG	X				×														
Pelusius subniger	sa	EAS						, ,	×	×						×		×		×	
Pelusios bechuanicus	aq	PUZ		X	X	X		X													
Pelusios castanoides	aq	EAS											×		×	×	×	×			×

Species	Habitat Cluster	Cluster										Area									
			Head	Bar	Cho	Oka B	Ban K	Kaf K	Kar Cł	Chv Ny	Nya MRP	RP Nyk	k Mal	1 Mul	l Chi	LSh	Del	Pun	Upe	Mwe	Мар
Pelusios rhodesianus	aq	PUZ		×	×	×	×	×		×			×						×		×
Pelusios sinuatus	aq	EAS						×	×	×			×			×	×	×			×
Trionychidae																					
Cycloderma frenatum	aq	ZT											×		×	×	×	×			
Testudinidae																					
Kinixys spekii		CPS			×			×	×	×			×						×	×	×
Kinixys belliana		EAS														×	×				×
SQUAMATA																					
Agamidae																					
Agama mossambica		EAS								P				X	X	×	×	X			
Chamaeleonidae																					
Chamaeleo dilepis		EAS	×	×	×	×	×	×	×	X	, a		×		×	×	×	X	×	×	×
Gekkonidae																					
Lygodactylus angolensis		ANG							×										X	X	
Lygodactylus capensis		EAS	X	×	×	×		×	~	$-\frac{x}{x}$			×	×		×	×	X			×
Lygodactylus chobiensis		PUZ		×	×	×		×	×												
Hemidactylus mabouia		EAS	X	X	×	×		X	×				X	X	×	X	×	X			×
Scincidae																					
Typhlacontias gracilis	ф	BAR		×																	

Species	Habitat Cluster	Cluster										Area									
			Head	Bar	Cho	Oka	Ban K	Kaf K	Kar C	Chv N	Nya M	MRP Nyk	ık Mal	ıl Mul	1 Chi	LSh	Del	Pun	Upe	Mwe	Map
Typhlacontias rohani		KAL		X	×	×															
Mabuya boulengeri	ф	EAS									, ,	×	×	×		×	×	×			
Mabuya ivensi	sa	ANG	X																		
Mabuya megalura		CPS									, ,	X					P	X	X	Ь	
Mabuya punctulata		KAL		×	×																
Mabuya varia		EAS	×	×	×	×		×	×	×	×	X	×	×	×	×	×	×	×	×	×
Mabuya wahlbergii		MS	×	×	×	×		×	×	×	×									ć	
Mabuya striata		EAS					×				, ,	×	×	×	×	×	×	×	×	ć	×
Eumecia anchietae	ф	ANG	×	×				Ъ											×		
Eumecia johnstoni	i	EEM										X									
Lygosoma afrum		EAS					×						×		×	×	×	×		×	
Lygosoma sundevallii		CPS		×	×	×		×	×	×	×		×						×		×
Panaspis wahlbergii		EAS	X				X	X		X			X				X	X	X	X	×
Panaspis "maculicoliis"		CPS		×	×	×															
Typhlosaurus jappi		BAR		X																	
Cordylidae																					
Chamaesaura miopropus		ANG	X					Ь			, ,	X									
Gerrhosauridae																					
Gerrhosaurus major		EAS							X					X	×	×		X			×
Gerrhosaurus nigrolineatus		WS						×	×	X	×		X			×			X	Ь	
Gerrhosaurus auritus		KAL		X																	
Gerrhosaurus bulsi		ANG	X																×		

Species	Habitat Cluster	Cluster										Area									
			Head	Bar	Cho (Oka B	Ban Kaf	af Kar	ır Chv	v Nya	I MRP	Nyk	Mal	Mul	Chi	LSh	Del	Pun	Upe	Mwe	Map
Gerrhosaurus flavigularis		EAS							X	X			×	X		X	X	×			×
Tetradactylus ellenbergeri	ф	COB	×	×							×								×		
Lacertidae																					
Latastia johnstoni		EAS											×		×					×	
Varanidae																					
Varanus niloticus	sa	PAN	X	X	X	X	X	X	X	X			×		X	X	X	×	X	X	X
AMPHISBAENIA																					
Amphisbaenidae																					
Zygaspis kafuensis		KAF					X														
Zygaspis nigra		ANG		×																	
Zygaspis quadrifrons		KAL	X	X	X	X	X	X	X							X			X	X	
Chirindia swynnertoni		EAS																×			
Monopeltis zambezensis		MZ						X													
Monopeltis mauricei		KAL			×		Ь														
Dalophia ellenbergeri	ф	ANG		×																	
Dalophia angolensis		ANG	Ь																		
Dalophia longicauda		CAP			×																
Dalophia pistillum		KAL		×	×	×	\dashv	×								×		×			
						\dashv	-	\dashv	=	=							\exists				

Species	Habitat Cluster	Cluster										Area									
			Head	Bar	Cho	Oka	Ban K	Kaf K	Kar Chv	v Nya	a MRP	P Nyk	k Mal	1 Mul	l Chi	LSh	Del	Pun	Upe	Mwe	Map
SERPENTES																					
Typhlopidae																					
Rhinotyphlops schlegelii		SM			X	×															X
Rhinotyphlops mucruso		EAS		×			×	×	X	×			×	×		×	×	×	×	×	
Leptotyphlopidae																					
Leptotyphlops pungwensis	ф	PUN																×			
Leptotyphlops scutifrons		EAS				×			×	×						×		×			X
Pythonidae																					
Python natalensis		EAS	Ь	X	X	X	X	X	X	X			X	X	X	Ь	X	Ь	Х	Ь	X
Viperidae																					
Causus rhombeatus		EAS	X	X		×	×	×	X	×	×		×	×					X	×	X
Causus bilineatus		ANG	X	X			X														
Causus defilippii		EAS					×	. ,	X	X	×		X	×		×	×	×			X
Proatheris superciliaris	ф	LZ											X		X	X	X	X			
Bitis arietans arietans		PAN	×	×	×	×	×	×	X	×	×		×		×	×	×	×	×	×	×
Atractaspididae																					
Amblyodipsas polylepis		EAS		×	×	×	×	, ,					×		×					×	X
Amblyodipsas ventrimaculatus		KAL		X	X																
Xenocalamus bicolor		KAL						, ,	X												
Xenocalamus mechowii		COB		X	×	×															

Species	Habitat Cluster	Cluster						ı				Area									
			Head	Bar	Cho	Oka	Ban K	Kaf K	Kar C	Chv N	Nya M	MRP Nyk	k Mal	l Mul	Chi	LSh	Del	Pun	Upe	Mwe	Map
Aparallactus lunulatus		EAS							X	P						×		X		X	
Aparallactus capensis		EAS		X					X	$X \mid X$	X			X				X	X	X	X
Elapidae																					
Elapsoidea semiannulata		ANG		X	X																
Elapsoidea boulengeri		EAS		×	×	×		×		Ь				×		×		X			×
Naja annulifera		EAS							X	X	X					X	X	X			X
Naja anchietae		KAL		X	X	X	X	X													
Naja melanoleuca	sa	PAN	X				X			7	X	X P	X	X			X			X	X
Naja nigricollis		NS	X	X	X		X						X						X	X	
Naja mossambica		EAS			×	×		×	×	X	Ь		×	×	×	×	×				×
Colubridae																					
Lycodonomorphus mlanjensis	sa	EEX								^	×			×							
Lycodonomorphus rufulus	sa	EES								P Σ	×										×
Lycodonomorphus whytii	sa	MRP									7 7	×									
Lycodonomorphus obscuriventris	fp	LZ														X	×	X			×
Lycophidion multimaculatum		ANG	X	X	X														X	X	
Lycophidion capense capense		EAS			×			×		×	×			×		×	×	×			×
Lycophidion nanum		PUN																×			
Crotaphopeltis hotamboeia		PAN	×	×	×	×	×	×	×	×	×	×	×	×	×	×	×	×	×	×	×

Species	Habitat Cluster	Cluster									,	Area									
			Head	Bar	Cho (Oka B	Ban Ka	Kaf Kar		Chv Nya	a MRP	P Nyk	Mal	Mul	Chi	LSh	Del	Pun 1	Upe	Mwe 1	Мар
Crotaphopeltis barotseensis	sa	ОКО		×	Ъ	×															
Dipsadoboa aulica		EAS														X					×
Dipsadoboa flavida flavida		EEM												X							
Dipsadoboa flavida broadleyi		EAS															X	X			
Natriciteres bipostocularis	sa	ANG	×																		
Natriciteres sylvatica	sa	ECF								X	X		X	X	X	X					×
Natriciteres olivacea	sa	NS		X	X	X	X	X	X			X	X		X	X	X	X	X	X	
Limnophis bicolor	aq	ANG	X																		
Limnophis bangweolicus	aq	ОКО		X	X	×	×													×	
Grayia ornata	aq	COB	X																	X	
Grayia tholloni	aq	COB	X																		
Psammophylax variabilis		CPS		×	×						×	×		X							
Rhamphiophis acutus acutus		ANG	X				X						×								
Rhamphiophis acutus jappi	ф	BAR		X																	
Rhamphiophis rostratus		EAS				X		X	<u> </u>				X			X					
Dromophis lineatus	ф	NS		×			X	Ь					×							×	
Psammophis mossambicus		EAS	X	×	×	×		x		X			×	X	X	X	X	×	X	×	×
Meizodon s. semiornata	dj	EAS						×							×	×	×	×			Ь

Species	Habitat Cluster	Cluster										Area									
			Head	Bar	Cho (Oka B	Ban K	Kaf K	Kar Cł	Chv Ny	Nya MRP	RP Nyk	ς Mal	Mul	Chi	LSh	Del	Pun	Upe	Mwe	Map
Prosymna stuhlmannii		EAS							X	X			×	×		×	X	X			×
Philothamnus angolensis	sa	WS	×	×	×	×				×			×	×	×	×	×	×	×	×	×
Philothamnus hoplogaster	sa	EAS	X	X				×	X	X P	•		X	X	X	X	X	X	X	X	×
Philothamnus ornatus	sa	ANG	×	×	×	×	×		^	X P	•		×							×	
Philothamnus heterolepidotus	sa	CPS	X	X															X	X	
Philothamnus natalensis	sa	ECF								X								X			×
Philothamnus punctatus	sa	EAS											×								
Philothamnus semivariegatus		PAN	X	×	×	×	×	×	X	P X			×	×		×	X	×	×	X	×
Dispholidus typus		PAN	X	X	X	X	X	X .	X	$X \mid X$		X	X	X	Х	Ь	Х	Р	X	X	X
Thelotornis oatesii		SM	X	X	X	X		X	X	P F	Ь		X			X			X		
Thelotornis mossambicana		EAS								^	х 	X	×	X				X			
Dasypeltis scabra	ф	PAN	X	X	×	×	X	X	X	X P		X	X	X	Х	X	Х	X	X	X	×
CROCODYLIA																					
Crocodylidae																					
Crocodylus niloticus	aq	PAN		X	X	X	X	$\mathbf{x} = \mathbf{x}$	X	$X \mid F$	Ь		Х		Х	X	Х	X	X	X	X
Crocodylus cataphractus	aq	PAN					3													×	

Species	Habitat Cluster	Cluster										Area									
			Head	Bar	Cho (Oka B	Ban K	Kaf Kar		N Ny	a MR	Chv Nya MRP Nyk	k Mal	Mul	Chi	LSh	Del	Pun	Upe	Mwe	Мар
AMPHIBIA - ANURA																					
Pipidae																					
Xenopus laevis	aq	SS							X	X		X		X							X
Xenopus muelleri	ad	EAS		X	X	X		7	X				X		X	X	X	X		X	X
Xenopus petersii	ad	ANG	×	×	×	×	, ,	×			×								×		
Bufonidae																					
Bufo gutturalis		EAS	×	×	×	×		×	X	×		×	×	×		X	×	×	×		×
Bufo garmani		EAS			×		-	\mathbf{x}	>												
Bufo poweri		KAL		X	X	X															X
Bufo maculatus		SN		X	X	X			X	d 2			X			X	X				X
Bufo lemairii	dj	OKO		X	X	X													X		
Bufo kavangensis	ф	OKO				×															
Bufo beiranus	ф	PUN		×														×			
Microhylidae																					
Phrynomantis bifasciatus		EAS		×	×	×			×	×			×		×	×					×
Phrynomantis affinis		WS		X																	
Hemisidae																					
Hemisus marmoratum		EAS			X		r 4	$X \mid X$	X	X			X	X		X	X				X
Hemisus "barotseensis"	ф	BAR		×																	
Hemisus guineensis microps		ANG		×	X	×															
Hemisus guineensis broadleyi		ZT							X									×			

Species	Habitat Cluster	Cluster										Area									
			Head	Bar	Cho	Oka B	Ban K	Kaf K	Kar Chv	v Ny	a MR	Nya MRP Nyk	Mal	Mul	Chi	LSh	Del]	Pun 1	Upe N	Mwe N	Map
Ranidae																					
Pyxicephalus adspersus		SS			×	×			×									×			×
Pyxicephalus edulis		EAS		X				X							X	X	X	X			X
Tomopterna cryptotis		MS		X	X	X	,	X							X	X		×			
Tomopterna marmorata		EAS						-	×												×
Rana angolensis	sa	CPS	×		×				×	×	×	×	×	×	×	×		×	×		×
Rana johnstoni	aq	EEM												×							
Rana inyangae	aq	EEZ								X											
Strongylopus fasciatus		EES							X	X											
Strongylopus fuelleborni		EEN									×	×		×							
Hylarana darlingi		ANG		X	×		. ,	×	X					×							
Hylarana lemairei		ANG	X																X		
Hylarana galamensis	sa	NS					×						×		×		×	×		×	
Hildebrandtia ornata		EAS		X				X	X									X			
Ptychadena subpunctata	sa	ANG	X	X	×	×															
Ptychadena oxyrhynchus	sa	NS			×	×	. ,	×		×		×	×	×			×	×	×	×	×
Ptychadena anchietae	dj	EAS			X		,	X	X	X			X	×		X		×	X		×
Ptychadena obscura		COB	X																×		
Ptychadena mascareniensis	sa	NS		X	×	×	. ,	×				×	×		X	×			×	×	×
Ptychadena porosissima		EAS	×	×					×	×		×							×		×

Species	Habitat Cluster	Cluster										Area	_								
			Head	Bar	Cho	Oka E	Ban	Kaf k	Kar C	Chv N	Nya M	MRP Nyk	/k Mal	al Mul	ıl Chi	LSh	ı Del	Pun	Upe	Mwe	Мар
Ptychadena grandisonae		ANG	×	×	×								×	, ,					×		
Ptychadena upembae		ANG		X									X	X					X		
Ptychadena uzungwensis		EAS	X	X							X	x	X	×					×		
Ptychadena pumilio		NS	X	X		X							X	X	X				×		X
Ptychadena guibei		ANG	X	X	×								X	X	X			×	×		
Ptychadena mossambica	ф	EAS			×	×		×	×	Ь					×	×	×	×			×
Ptychadena schillukorum	sa	NS											×		X	×		X	×	X	
Ptychadena mapacha		CAP			×																
Phrynobatrachus acridoides	sa	NS											×		X	X	X	X		X	X
Phrynobatrachus natalensis	sa	NS	X	X	X	×		X	X	X	X	X	X	X	X	X			X	X	X
Phrynobatrachus mababiensis	sa	EAS	X	X	X	×		×	×	X	×	^			×	X	X	×		X	X
Phrynobatrachus parvulus	sa	EAS								×	×	×	×								
Cacosternum boettgeri		CPS						X		X											X
Rhacophoridae																					
Chiromantis xerampelina		EAS			×			×	×				×			×	×				×
Hyperoliidae																					
Leptopelis flavomaculatus		ECF									×		X	X							
Leptopelis broadleyi		LZ												×				×			

Species	Habitat Cluster	Cluster										Area									
			Head	Bar	Cho	Oka E	Ban k	Kaf K	Kar Cl	Chv N	Nya MRP	RP Nyk	k Mal	ıl Mul	l Chi	LSh	Del	Pun	Upe	Mwe	Map
Leptopelis mossambicus		EAS														×	×	×			×
Leptopelis parbocagii		ANG											×	×		×			×		
Leptopelis bocagii		CPS	X	X				X	- 7	$X \mid X$	X		X								
Kassina maculata	sa	EAS												×		×	×	×			×
Kassina kuvangensis	sa	ОКО	X	×																	
Kassina senegalensis		NS	×	×	×	×		×	×	×					×		×	×	×	×	×
Afrixalus brachycnemis		EAS											×	×							
Afrixalus delicatus		TZ															×	×			×
Afrixalus crotalus		EAS														Х					
Afrixalus wittei		COB	X	X				X											X	X	
Afrixalus fornasinii		EAS										×	×	×		×	×	×			×
Hyperolius tuberilinguis		EAS								~	×		×	×		×	×	×			×
Hyperolius pictus		EEN									X	X									
Hyperolius q. quinquevittatus		ANG	×								×	k.a		×	×						
Hyperolius q. mertensi		EEM										X									
Hyperolius kivuensis		CPS						X													
Hyperolius argus		EAS														×	×	×			X
Hyperolius puncticulatus		ECF									X			×							
Hyperolius mitchelli		EAS											×					Ь			
Hyperolius spinigularis		MEA												×							
Hyperolius pusillus		EAS										-	×		×	×	×	×			×

Species	Habitat Cluster	Cluster										Area	_								
			Head	Bar	Cho Oka		Ban Kaf Kar	ζaf k	Çar C	hv N	ya M	₹P N5	/k M;	Chv Nya MRP Nyk Mal Mul	l Chi	LSh	Del	Pun	Upe	Upe Mwe	Map
Hyperolius nasutus		EAS	X	X	X			X	,	X	X	<u>`</u>	$X \mid X$	X X			X	X			X
Hyperolius benguellensis		WS		X				×	. ,	×										X	
Hyperolius marmoratus taeniatus		EAS														×	X	X			×
Hyperolius alborufus		ZHW	X																		
Hyperolius angolensis		ANG		X	X	×															
Hyperolius s. broadleyi		ZIM							. ,	×	×										
Hyperolius m. marginatus		MZ							X				×								
Hyperolius m. albofasciatus		EEM											×	×		×					
Hyperolius pyrrhodictyon		KAF						×													
Hyperolius melanoleucus		COB																			
Hyperolius nyassae		NLM						\dashv				-	X								

Back to Contents

Fig. 6.1. The Zambezi wetlands

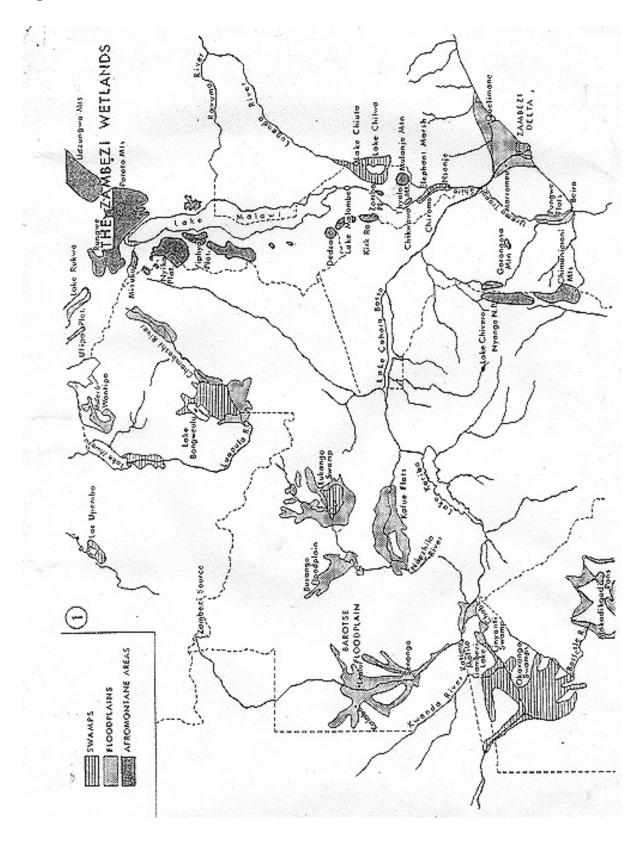


Fig. 6.2. Africa showing the present distribution of Kalahari sand and derived east coast alluvium [fine stipple], palaeo-lakes [coarse stipple, names in upper case] and recent lakes and swamps [coarse stipple, names in lower case].

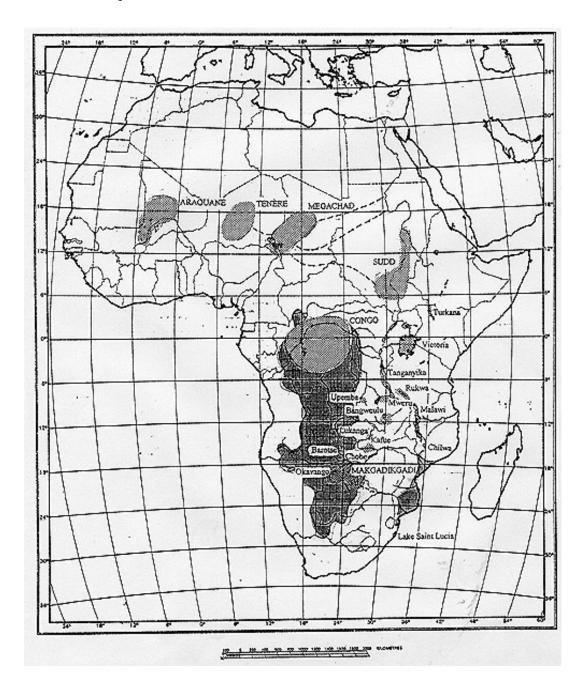


Fig. 6.3. Distribution Map: Pelusios nanus, P. subniger, P. bechuanicus.

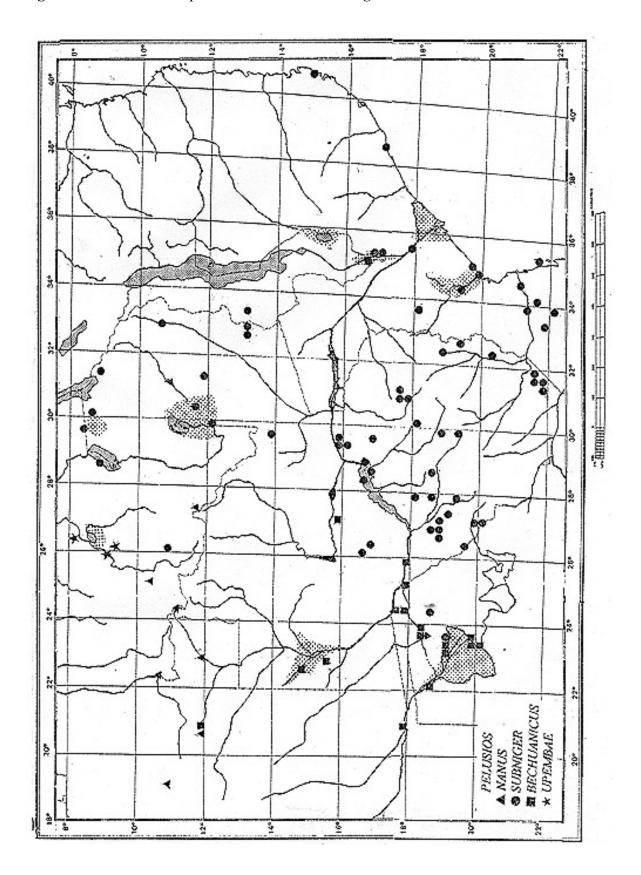


Fig. 6.4. Distribution Map: Pelusios castanoides, P. rhodesianus

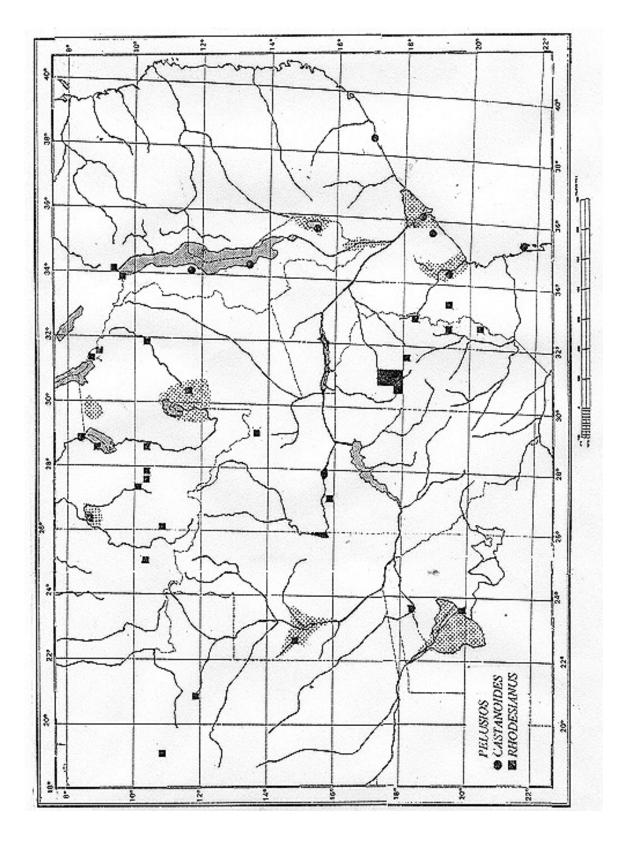


Fig. 6.5. Distribution Map: Cycloderma frenatum

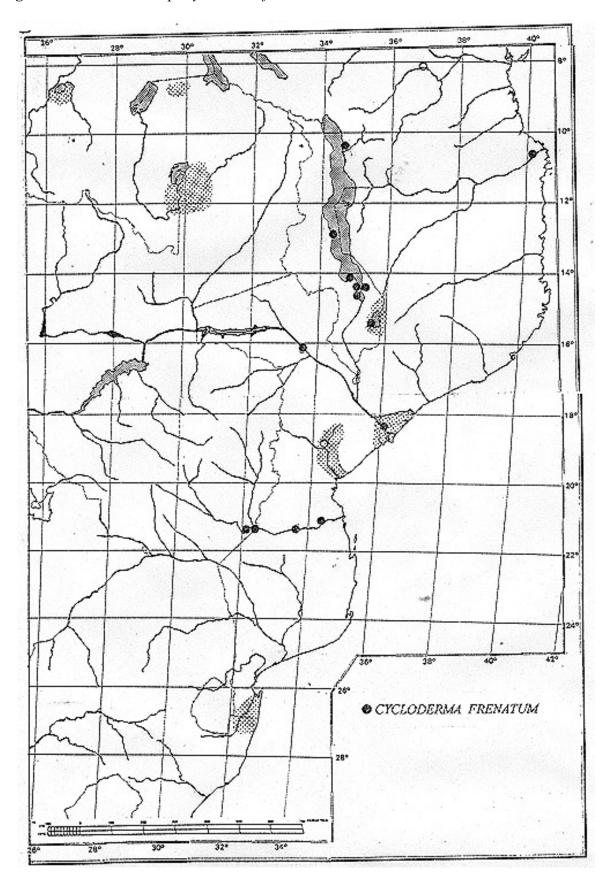


Fig. 6.6. Distribution Map: Lygodactylus chobiensis, L. gutturalis

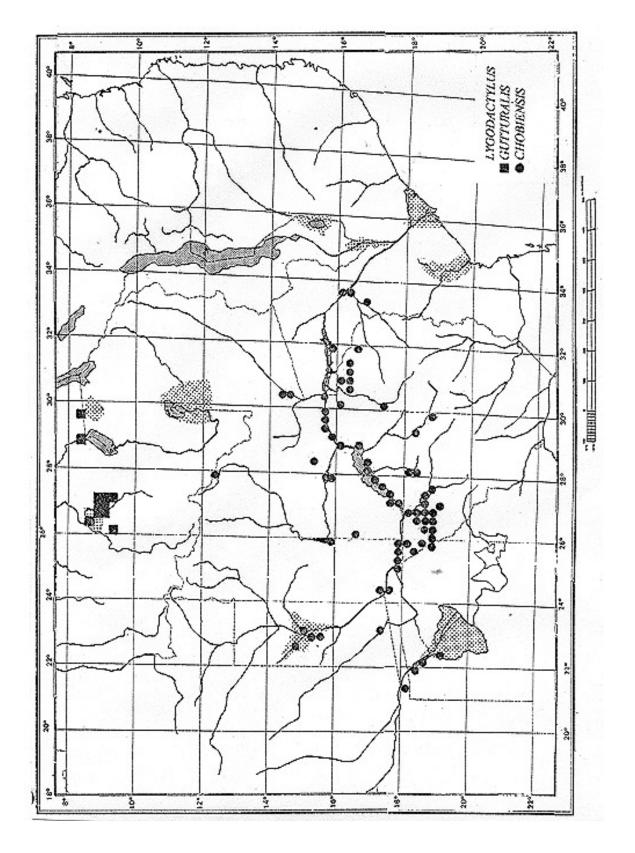


Fig. 6.7. Distribution Map: Typhlacontias gracilis, T. rohani, Mabuya boulengeri, M. megalura

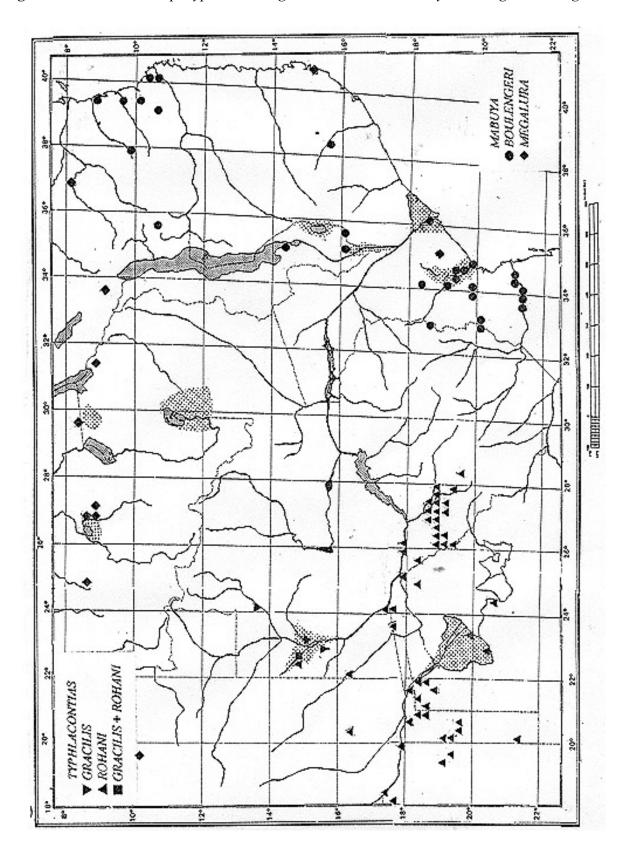


Fig. 6.8. Distribution Map: Eumecia anchietae, E. johnstoni

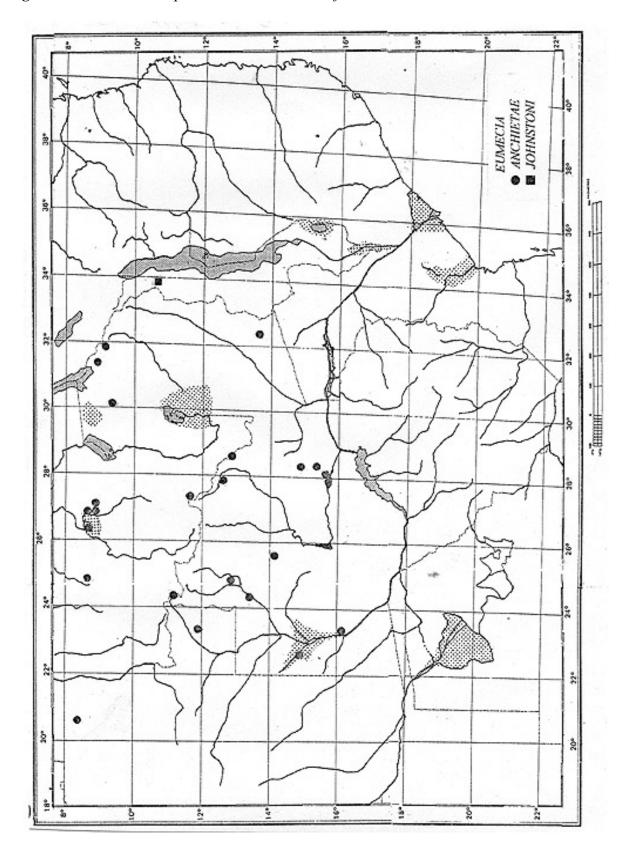


Fig. 6.9. Distribution Map: Gerrhosaurus nigrolinestus, G. auritus, G. bulsi

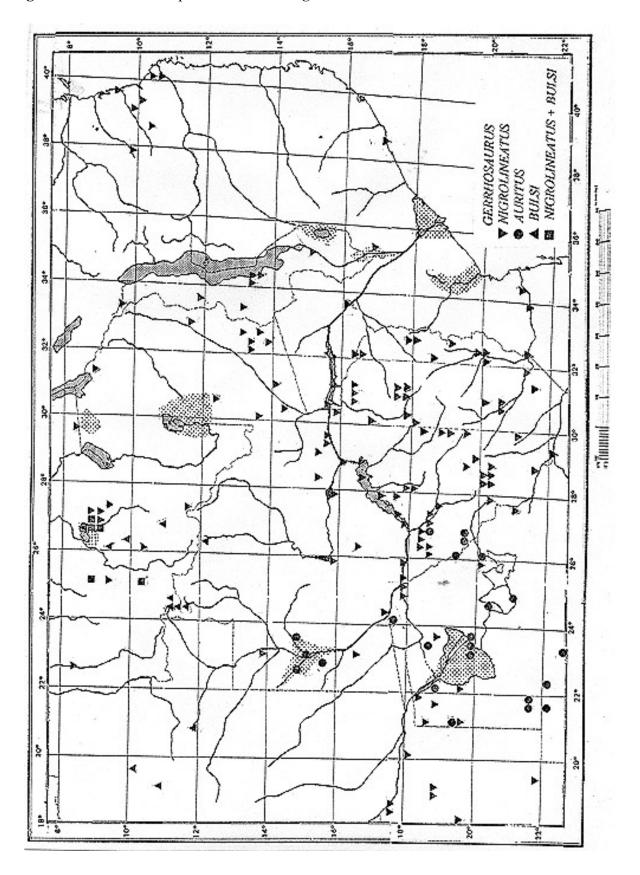


Fig. 6.10. Distribution Map: *Tetradactylus ellenbergeri, Chamaesaura miopropus, C. macrolepis*

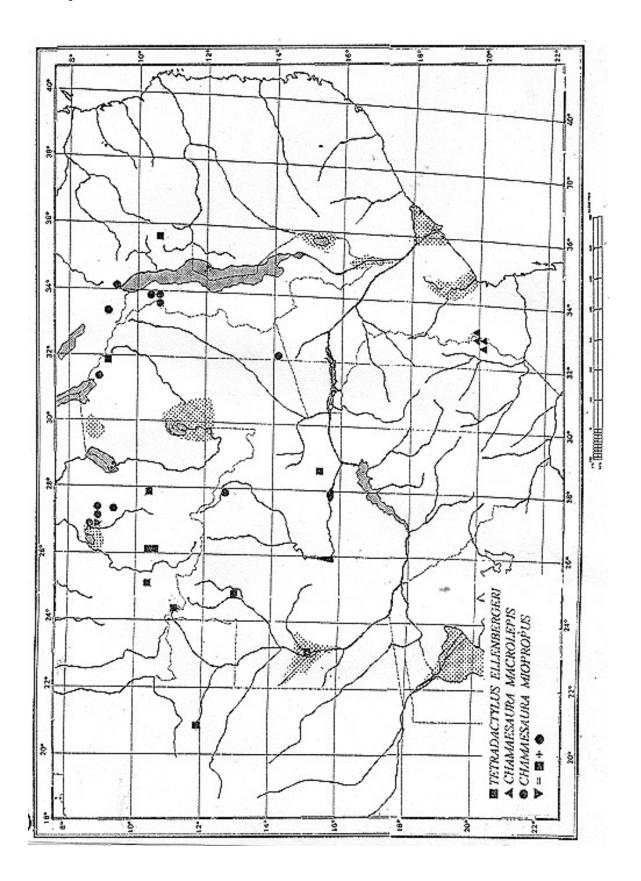


Fig. 6.11. Distribution Map: *Zygaspis kafuensis, Z. nigra, Z. quadrifrons, Chirindia swynnertoni*

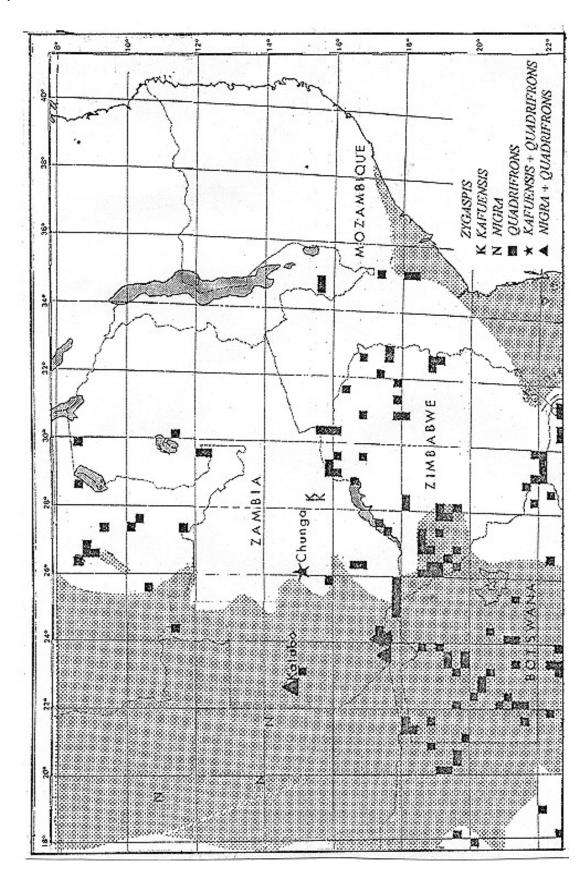


Fig. 6.12. Distribution Map: *Monopeltis zambezensis, M. sphenorhynchus, M. mauricei, Mabuya ivensii*

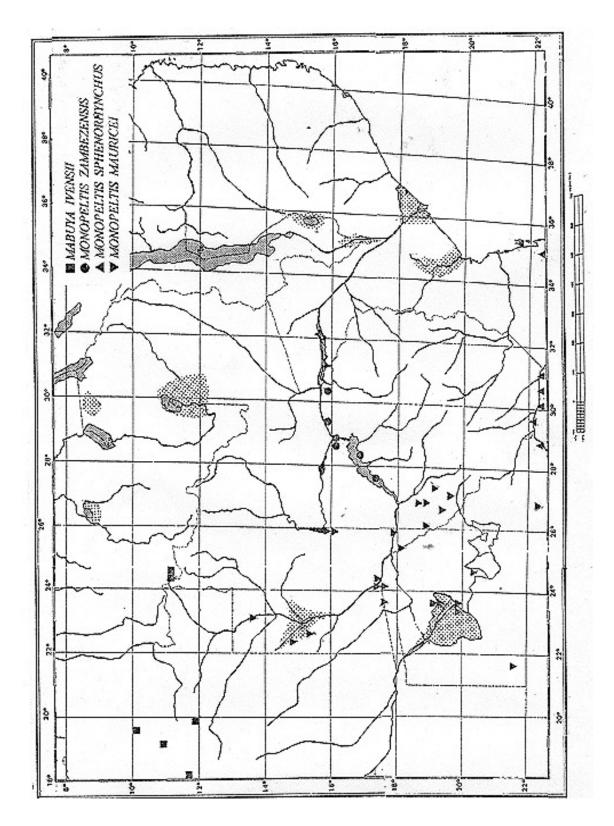


Fig. 6.13. Distribution Map: Dalophia pistillum, D. longicauda, D. angolensis, D. ellenbergeri

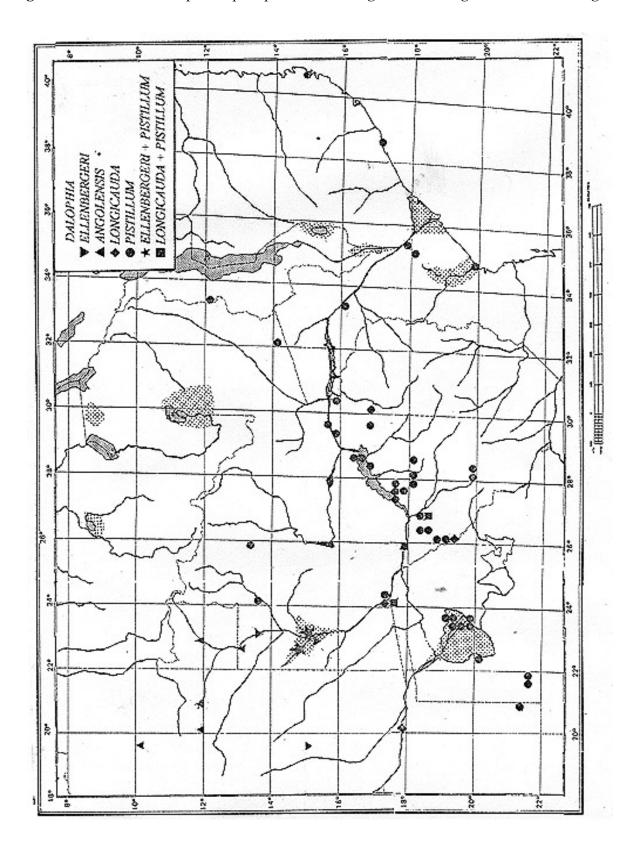


Fig. 6.14. Distribution Map: Proatheris superciliaris

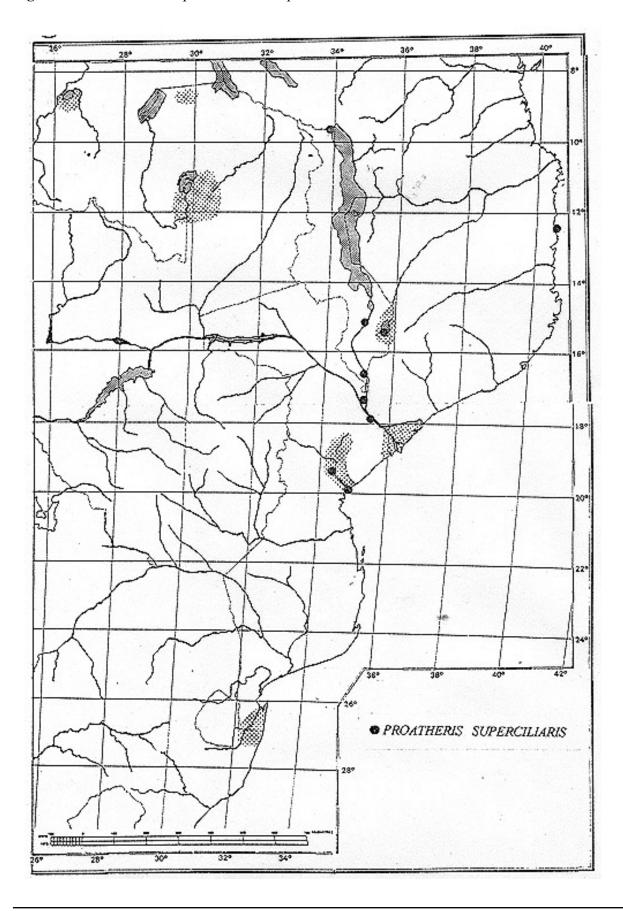


Fig. 6.15. Distribution Map: Xenocalamus bicolor, X. lineatus, X. mechowii

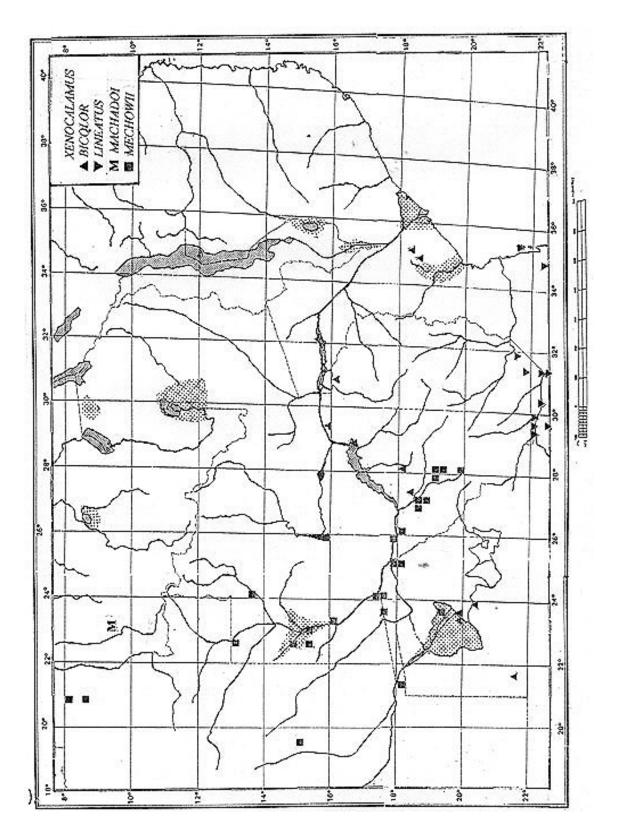


Fig. 6.16. Distribution Map: *Lycodonomorphus bicolor, L. rufulus, L. whytii, L. mlanjensis, L. obscuriventris*

